City of Tipton, Iowa

Meeting:	Tipton City Council Meeting
Place:	Tipton Fire Station, 301 Lynn Street, Tipton, Iowa 52772
Date/Time:	Monday, December 18, 2023, 5:30 p.m.
Web Page:	www.tiptoniowa.org
Posted:	Friday, December 15, 2023 (Front door of City Hall & City Website)

Please join my meeting from your computer, tablet, or smartphone. <u>https://meet.goto.com/642904677</u> You can also dial in using your phone. Access Code: 642-904-677 United States (Toll Free):

1 866 899 4679

Mayor:	Bryan Carney		
Council at Large:	Abby Cummins-VanScoy	Council At Large:	Jason Paustian
Council Ward #1	Ron Hembry	Council Ward #2	Mike Helm
Council Ward #3	Tim McNeill	City Attorney:	Lynch Dallas, P.C.
City Manager:	Brian Wagner	Interim Gas Supt:	Virgil Penrod
Finance Director:	Melissa Armstrong	Electric Supt:	Jon Walsh
City Clerk:	Amy Lenz	Water & Sewer Supt:	Brian Brennan
Dir. Of Public Works:	Steve Nash	Ambulance Svc Dir:	Brad Ratliff
Police Chief:	Lisa DuFour	Economic Dev. Dir.	Linda Beck
Park & Recreation:	Adam Spangler	Library Director:	Denise Smith

- A. <u>Call to Order</u>
- B. <u>Roll Call</u>
- C. Pledge of Allegiance
- D. Agenda Additions/Agenda Approval

E. Communications:

If you wish to address the City Council regarding an issue, whether on the agenda or something not on the agenda, please approach the lectern at this time and give your name and address for the public record before discussing your item. Scheduled communications are allowed to speak up to five minutes. Unscheduled communications are allowed to speak up to three minutes.

F. Consent Agenda

Note: These are routine items and will be enacted by one motion without separate discussion unless a Council Member requests separate consideration.

- 1. Approval Council Meeting Minutes, December 4, 2023
- 2. Approval Investment and Treasurer's Report, November 2023
- 3. Approval Liquor License Renewal, The Rickery
- 4. Approval Library Minutes, November 13, 2023
- 5. Approval Library Director's Report, November 2023
- Approval Downtown Revitalization Incentive Program request, Vinny Pham DBA: Kute Nails & Spa, 106 East 5th Street

- 7. Approval Tipton Incentive Program request, Don Roth DBA: Rosh Properties, 103 Lemon Street
- 8. Approval Tipton Revitalization Incentive Program request, Michel Foulks DBA: Michel's Tree Service & Storage, 319 West 6th Street
- 9. Approval Downtown Revitalization Incentive Program request, Robert Bird, 509-511 Cedar Street
- 10. Approval Claims Register which includes claims paid under the current Purchase Policy

G. City Business

- 1. Resolution No. 121823A: Resolution approving the FY 2025 Five-Year Capital Improvement Program and Airport Improvement Program Data Sheets
- 2. Resolution No. 121823B: Resolution approving application for Urban Revitalization Tax-Exemption filed by Rosh Properties

H. <u>Reports of Mayor/ Council/ Manager/ Department Heads</u>

- 1. Mayor's Report
- 2. Council Reports
- 3. Committee Reports
- 4. City Manager's Report
- 5. Department Heads

I. Adjournment

Pursuant to \$21.4(2) of the <u>Code of Iowa</u>, the City has the right to amend this agenda up until 24 hours before the posted meeting time.

If anyone with a disability would like to attend the meeting, please call City Hall at 886-6187 to arrange for accommodations/transportation.

December 4, 2023 Tipton Fire Station 301 Lynn Street Tipton, Iowa

The City Council of the City of Tipton, Cedar County, Iowa, met in regular session at 5:30 p.m. Mayor Carney called the meeting to order. Upon roll being called the following named council members were present: McNeill, Helm, Hembry, Paustian and Cummins. Also present: Wagner, Armstrong, Lenz, B. Brennan, Ratliff, Beck, W. Wagner, Johnson, other visitors, and the press.

Agenda:

Motion by Hembry, second by Paustian to approve the agenda as presented. Following the roll call vote the motion passed unanimously.

Consent Agenda:

Motion by Paustian, second by Hembry to approve the consent agenda which includes the November 20th Council Meeting Minutes, October 2023 Investment and Treasurer's Report, liquor license renewal for Double Bogey Bar and Grill, liquor license for St. Mary's Hall for an event on February 10, 2024, Tipton Revitalization Incentive Program request for Shanon Hillyer DBA: Tiger Club building/Sycamore Center at 603 West 6th Street, Downtown Revitalization Incentive Program reimbursement request for Ken and Sarah Crock DBA: Aavantis LLC at 501 Lynn Street in the amount of \$7,500, purchase for replacement dissolved oxygen meter for SAGR wastewater lab, the following claims list, and pulling item number two to be voted on separately (see below). Following the roll call vote the motion passed unanimously.

2. One-time water and sewer bill exemption, 114 West 8th Street

Motion by Helm, second by Cummins to approve the one-time water and sewer and bill exemption for Jennifer Goethals at 114 West 8th Street in the amount of \$500. Motion passed with the following vote: Aye: McNeill, Paustian, Helm, Cummins Nay: Hembry

AAVANTIS LLC	3 SIDEWALK PATCHES POURED	1300.00
AFLAC	AFLAC AFTER TAX PY W/HOLDING	569.25
APPARATUS TESTING SERVICES	ANNUAL FIRE PUMP CERTIFICATION	1285.00
AUCA CHICAGO LOCKBOX	MATS	180.15
AXA EQUI-VEST PROCESSING	DEF. COMP PRETAX	250.00
BAKER & TAYLOR	BOOKS	348.20
BANLEACO	COPIERS CONTRACT	105.60
BRAD DOERRING	REF ADULT LEAGUE	50.00
CAPITAL ONE	OPERATING & MISC SUPPLIES	1148.78
CHALLIS LAWN CARE	HYDRO SEEDING NORTH AVE	1750.00
CINTAS	UNIFORMS	839.66
CITY OF TIPTON	IPERS EMPLOYEE REIMBURSEMENT	90.29
CITY OF TIPTON FUNDS	CENTRAL STORES	270069.53
CITY OF TIPTON-REVOLVING	CENTRAL GARAGE REPAY	30248.83
COLLECTION SERVICES CENTER	CHILD SUPPORT	59.52
COPY SYSTEMS	BASE AND COPIES	82.37
DR DARLENE A EHLERS	DECEMBER RENT	500.00
FLETCHER-REINHARDT CO.	9 PED BOXES	847.44
GARDEN & ASSOCIATES INC	PLUM STREET PAVING	441.00
GRAINGER	SUPPLIES	235.68

GRASSHOPPER LAWN CARE DBA	OVERSEED/COREATION	150.00	
H & H AUTO	TIRE REPAIR #2	38.00	
HASTY AWARDS	33 MEDALS	105.13	
I.R.S.	FEDERAL WITHHOLDING	20404.33	
IOWA DEPT OF PUBLIC SAFETY	ANNUAL SYSTEM INVOICE	1200.00	
IOWA ONE CALL	LOCATES	99.90	
IPERS	IPERS WITHHOLDING, FIRE	13496.99	
KEITH LEHRMAN	REF ADULT LEAGUE	50.00	
LYNCH DALLAS PC	LEGAL SERVICES	2913.50	
MARCIA MEYERS	DECEMBER RENT	600.00	
MIDAMERICAN ENERGY COMPANY	DECEMBER CASH REQUEST	47000.00	
MITCHELL 1	WEB SUBSCRIPTION	282.11	
MUNICIPAL ELECTRONICS DIVI	RADAR CERTIFICATION	86.00	
O'REILLY AUTOMOTIVE INC	SHOP SUPPLIES	19.99	
OFFICE EXPRESS	OFFICE SUPPLIES	536.25	
ORIGIN DESIGN	CEDAR ST & UTILITIES IMPRVMNTS	41175.29	
PCC	BILLING	3818.27	
POSTAL SOURCE	INK CARTRIDGE	309.95	
POWER LINE SUPPLY	METER SUPPLIES	377.12	
PRINCIPAL	PRINCIPAL DENTAL POLICY	2021.12	
QC ANALYTICAL SERVICES LLC	WASTEWATER CONFERENCE	300.00	
QUADIENT FINANCE USA INC	POSTAGE	1500.00	
RESCO	OVERHEAD SUPPLIES	381.19	
ROTH ELECTRIC	OPERATING SUPPLIES	4.32	
SHERMCO INDUSTRIES INC	INDUSTIRAL FEEDER	720.00	
SHOTTENKIRK	REPAIR PARTS #66	864.74	
STUART C IRBY CO	DIELECTRIC TEST DIGGER DERRICK	283.55	
T & M CLOTHING CO.	16 JERSEYS/5 T SHIRTS	411.00	
THOMPSON TRUCK & TRAILER	REPAIR PARTS #35	490.22	
TREASURER, STATE OF IOWA	STATE WITHOLDING	2907.00	
TRUCK COUNTRY OF CEDAR RAP	REPAIR PARTS #35	4742.26	
VERMEER IOWA & N. MISSOURI	REPAIR PARTS #161	949.18	
WEX BANK	FUEL	2992.66	
WING PC	MEDICAL DIRECTOR	500.00	
WRIGHT LAWN CARE	CONTRACT PAY DECEMBER	358.33	
ZOLL MEDICAL CORPORATION	MEDICAL SUPPLIES	155.25	
** TOTAL **		462644.95	
FUND TOTALS			
001 GENERAL GOVERNMENT		62918.48	
110 ROAD USE TAX FUND		11480.09	
112 TRUST AND AGENCY FUND		42923.75	
119 Emergency Fund		2829.58	
121 LOCAL OPTION TAX		25000.00	

125	TIF SPECIAL REVENUE FUND	16185.25
192	FIRE ENTERPRISE TRUST	7178.08
317	GO CP 2023	41175.29
600	WATER OPERATING	8922.96
610	WASTEWATER/AKA SEWER REV	42989.80
630	ELECTRIC OPERATING	123497.37
640	GAS OPERATING	17566.29
660	AIRPORT OPERATING	841.33
670	GARBAGE COLLECTION	15747.98
740	STORM WATER	1351.67
810	CENTRAL GARAGE	12332.93
835	ADMINISTRATIVE SERVICES	5565.35
860	PAYROLL ACCOUNT	24138.75
GRAN	ND TOTAL	462644.95

Payroll Amount for November 2023

City Business:

1. FY 24-25 Proposed Budget Schedule

Motion by McNeill, second by Paustian to approve the FY 24-25 proposed budget schedule. Following the roll call vote the motion passed unanimously.

2. Purchase of new police vehicle.

Motion by McNeill, second by Helm to approve the purchase of a new police vehicle. Following the roll call vote the motion passed unanimously.

3. Moving council meeting dates in January

Motion by McNeill, second by Paustian to approve moving the council meeting dates in January to January 8th and January 22nd. Following the roll call vote the motion passed unanimously.

Reports of Mayor/Council/Manager/Department Heads

1. Finance Director Armstrong stated that they are in the final stages of the Hinson wage study and asked the council if they would like the final report to come to the next council meeting on December 18th, or be placed on a January 2024 council meeting. It is the consensus of the council to put it on a January meeting.

Adjourn:

With no further business to come before the council a motion to adjourn was made by Paustian, second by McNeill. Following the roll call vote the motion passed unanimously. Meeting adjourned at 5:40 p.m.

Mayor_____

\$195,725.76

Attest:__

City Clerk

uí Ins	City of Tipton
-----------	----------------

62,342.75 74,471.37 1,269.72 12,847.23 3,077.65 11,331.24	c				0 101 00 1 EEA 17A 63	1 7/0 007 22		
62,342.75 74,471.37 1,269.72 12,847.23 3,077.65	2	11,331.24	0	520	0	903.33	10,947.91	952-GAS METER DEPOSITS
62,342.75 74,471.37 1,269.72 12,847.23	0	3,077.65	0.0	1,200.00	0	448.62	3,829.03	951-WATER METER DEPOSITS
62,342.75 74,471.37 1,269.77	11,268.76	1,578.47	0	2,855.00	166.08	942.94	3,656.61	950-ELECTRIC METER DEPOSITS
62,342.75 74,471.37	0	1,269.72	0	0	0	0	1,269.72	860-PAYROLL ACCOUNT
62,342.75	0	74,471.37	0	28,727.02	0	48,151.25	55,047.14	835-ADMINISTRATIVE SERVICES
	0	62,342.75	. 0	8,465.71	0	2,579.91	68,228.55	820-PSF HEALTH INSURANCE
109,593.59	0	109,593.59	0	32,338.32	0	39,922.91	102,009.00	810-CENTRAL GARAGE
347,858.91	0	347,858.91	0	2,382.47	0	8,915.50	341,325.88	740-STORM WATER
140,241.85	0	140,241.85	0	43,127.05	0	50,966.47	132,402.43	670-GARBAGE COLLECTION
89,498.79	0	89,498.79		1,384.46	0	5,765.89	85,117.36	660-AIRPORT OPERATING
16,928.37	11,268.76	5,659.61.	0	0	166.08	172.74	5,652.95	641-GAS D.E.I.
178,924.10	0	178,924.10	1. (1) (1) (1) (1) (1) (1) (1)	71,331.92	0	40,032.11	210,223.91	640-GAS OPERATING
289,091.97	171,641.12	117,450.85		0	0	138.13	117,312.72	634-ELECTRIC BOND/INT RESERVE
438,395.03	148,500.83	289,894.20		0	1,313.19	1,654.12	289,553.27	633-ELECTRIC RESERVE
400,131.85	0	400,131.85		0	0	470.57	399,661.28	632-ELECTRIC RENEWAL/REPLACEM
9,165.00	0.0	9,165.00		0	0	10.78	9,154.22	631-ELECTRIC DEVELOPMENT
505,629.91	346,417.51	159,212.40		526,942.32	2,899.08	399,784.83	289,268.97	630-ELECTRIC OPERATING
500,804.15	227,043.42	273,760.73	0	60,982.43	0	72,624.52	262,118.64	610-WASTEWATER/AKA SEWER REVE
807,511.62	0	807,511.62	0	29,584.58	0	58,457.67	778,638.53	600-WATER OPERATING
119,306.49	105,056.49	14,250.00	0	0	0	0	14,250.00	500-CEMETERY TRUST FUND
-646,955.20	0	-646,955.20	0	0	0	0	-646,955.20	319-INDUSTRIAL FEEDER PROJECT
355,750.63	0	355,750.63	0	0	0	418.38	355,332.25	318-ARPA 2021
663,171.70	0	663,171.70	0	250,951.97	0	779.92	913,343.75	317-GO CP 2023
-13,898.50	0	-13,898.50	0	13,898.50	0	0	0	316-GO 2021 CP
147,228.35	0	147,228.35	0	71,913.34	0	173.15	218,968.54	228-GO BOND SERIES 2023
115,776.79	0	115,776.79	0	9,880.00	0	15,540.66	110,116.13	226-GO BOND SERIES 2021
124,527.27	0	124,527.27	0	14,501.25	0	16,797.91	122,230.61	224-GO BOND DEBT SERVICE
135,141.60	0	135,141.60	0	4,500.00	0	7,355.94	132,285.66	222-GO BOND 2015 DEBT SERVICE
42,424.87	0	42,424.87	0	0	0	8,150.72	34,274.15	220-GO BONDS 2013 DEBT SRVC
15,573.21	0	15,573.21	0	427.5	0	2,702.48	13,298.23	216-GO CP BONDS SERIES 2011B
59,128.77	0	59,128.77	Ō.	0	0.	11,397.87	47,730.90	214-GO CP BONDS SERIES 2011A
309,278.62	0	309,278.62	0	0	0	35,353.73	273,924.89	208-WW/SEWER REVENUE BOND SIN
603,691.01	0	603,691.01	0	13,700.00	0	19,739.97	597,651.04	203-06 ELECTRIC SUBSTATION RE
216,431.01	0	216,431.01	0	7,178.08	0	30,331.91	193,277.18	192-FIRE ENTERPRISE TRUST
47,475.84	0	47,475.84	0	0	0	1,420.83	46,055.01	190-P S SHARE FUND
16,747.87	0	16,747.87	0	0	0	22.8	16,725.07	189-LIBRARY TRUST FUND
-576,279.12	0	-576,279.12	0	0	0	0	-576,279.12	168-AQUATIC CENTER CAMPAIGN F
186,967.67	13,859.12	173,108.55	0	7,500.00	0	11,386.31	169,222.24	160-ECONOMIC/INDUSTRIAL DEVEL
67,197.39	82,826.35	-15,628.96	0	16,185.25	0.	20,037.19	-19,480.90	125-TIF SPECIAL REVENUE FUND
394,624.98	0	394,624.98	0	27,161.25	0	36,008.34	385,777.89	121-LOCAL OPTION TAX
7,448.68	0	7,448.68	0	2,829.58	0	1,804.38	8,473.88	119-Emergency Fund
133,339.30	0	133,339.30	0	42,923.75	0	35,020.45	141,242.60	112-TRUST AND AGENCY FUND
490,400.26	138,893.75	351,506.51	0	15,508.50	686.16	35,606.10	332,095.07	110-ROAD USE TAX FUND
945,817.59	317,555.71	628,261.88	0	245,274.38	2,960.41	228,006.00	648,490.67	001-GENERAL GOVERNMENT
INVESTMENTS		m					m.	
WITH	INVESTMENTS	CASH I	CHANGE	EXPENSES	CHANGE	REVENUES O	CASH I	FUND

Bank Balance	CC Outstanding	CC Cleared	O/S Checks	O/S Deposits	Ending Cash Bal
6,551,188.58	1,640.48	0.00	171,687.50	-7,239.76	6,385,100.36

	riueiity balik & Trust	Fidelity Bark & Trust	Ciuzeils Barik		Fidelity Bank & Trust Citizens Bank		Citizens Bank	IPAIT		The F	Fidelity Bank & Trust	Fidelity Bank & Trust	Citizens Bank	Citizens Bank	Fidelity Bank & Trust	Fidelity Bank & Trust		Bank Fidelity Bank & Trust
	6801145	6801144	28033		6801455 28062		28061	6801263 39420-103	39420-104			6801375		28034	6801147	6801146		Cert. Number
Investments Total	950 Electric Meter Deposit	641 Gas D.E.I.	634 Electric Bond & Interest		633 Electric Reserve			630 Electric Operating	4 610 Wastewater/Sewer Operating		160 Economic Development	125 TIF	110 Road Use Tax	110 Road Use Tax	001 City Reserve Fund	001-687 Unemployment Trust		
	10/09/17	10/09/17	09/02/17	/T/60/01	08/12/16		12/16/16	06/19/16	11/06/16	09/04/16	03/27/16	03/27/16	10/02/16	09/04/16	10/10/17	10/10/16	09/04/16	Purchased
	12 mos.	12 mos.	12 mos.	12 mos.				12 mos.	12 mos.	12 mos.	12 mos.	12 mos.		12 mos	12 mos.	12 mos.	12 mos.	Time
	5.14 11/0	5.14 11/0	4.25 03/3	4.30 05/0				3.90 01/2	5.31 09/0	4.25 03/0	4.71 07/:	4.35 04/:		4 75 03/	5.14 11/	5.14 11/	4.25 03/	e
	11/03/24	11/03/24	03/30/24	05/05/24	07/14/24		05/05/24	01/27/24	09/05/24	03/01/23	07/14/24	04/14/24	05/05/24	03/30/24	11/03/24	11/03/24	03/30/23	Due
\$1,570,711.60	\$11,268.76	\$11,268.76	\$168,040.90	\$61,893.70	\$86,607.13		\$117,788.82	\$114,217.79	\$227,043.42	\$105,056.49	\$13,859.12	\$82,826.35	\$32,340.61	¢106 E33 14	\$121,811.54	\$79,051.82	\$116,692.35	Amount
\$1,574,311.82	\$11,268.76	\$11,268.76	\$171,641.12	\$148,500.83		\$346,417.51			\$227,043.42	\$105,056.49	\$13,859.12	\$82,826.35	\$138,873.75	404,10001,4	\$317.555.71			Fund Total
																		Cashed
	11/03/23	11/03/23	03/30/23	05/05/23	07/14/23		09/29/23	01/27/23	09/29/23	03/30/23	07/14/23	04/14/23	03/30/23 05/05/23		11/03/23	11/03/23	03/30/23	Renewed
7791.02	166.08	166.08		1313.19		1.00.10	2499 10						686.16		1795.31	1165.10		Interest Earned

November 2023

Page 1

12-14-2023	02:58	PM
17 14 2050	02.00	* * *

CTTY OF TIPTON

PAGE: 1

CIT	ΓY	OF	TI	PTON	
FUND	BA	LANC	ΕF	REPORT	
AS OF:	NC	VEMB	ER	30TH,	2023

001-GENERAL GOVERNMENT 110-ROAD USE TAX FUND 112-TRUST AND AGENCY FUND 119-Emergency Fund 121-LOCAL OPTION TAX 125-TIF SPECIAL REVENUE FUND 160-ECONOMIC/INDUSTRIAL DEVEL 168-AQUATIC CENTER CAMPAIGN F 189-LIBRARY TRUST FUND 190-P S SHARE FUND 192-FIRE ENTERPRISE TRUST 203-06 ELECTRIC SUBSTATION RE 208-WW/SEWER REVENUE BOND SIN 208-WW/SEWER REVENUE BOND SIN 214-GO CP BONDS SERIES 2011A 216-GO CP BONDS SERIES 2011B 220-GO BOND 2015 DEBT SERVICE 224-GO BOND DEBT SERVICE 224-GO BOND SERIES 2021 228-GO BOND SERIES 2023 316-G0 2021 CP 317-GO CP 2023 318-ARPA 2021 319-INDUSTRIAL FEEDER PROJECT	UND BALANCE 411, 648.02CR 362, 317.18CR 45, 847.70CR 3, 737.01CR 370, 761.96CR 153, 329.97CR 150, 223.40CR 576, 279.12 16, 508.95CR 44, 328.74CR 202, 414.50CR 518, 726.37CR 132, 879.72CR 1, 049.52CR 2, 518.59CR 1, 763.40CR 88, 201.93CR 29, 532.35CR 519.03CR 218, 440.00CR	175, 272.76CR 144, 793.65CR 77, 954.94CR 0.00 238.92CR 3, 147.10CR 49, 906.95CR 98, 664.64CR 176, 398.90CR 176, 398.90CR 13, 482.12CR 40, 661.47CR 51, 439.67CR 109, 496.17CR	EXPENSES 1,291,335.40 64,969.60 214,618.75 14,147.94 151,409.74 230,926.23 41,210.67 0.00 0.00 0.00 35,890.44 13,700.00 0.00	FUND BALANC 613, 323.97 490,400.26 133,339.30 7,448.66 394,624.98 67,197.39 186,967.67 576,279.12 16,747.87 47,475.84 216,431.01 603,691.01 309,278.62 309,278.62 59,128.77 15,573.21 42,424.87 135,141.60 124,527.27
110-ROAD USE TAX FUND 112-TRUST AND AGENCY FUND 119-Emergency Fund 121-LOCAL OPTION TAX 125-TIF SPECIAL REVENUE FUND 160-ECONOMIC/INDUSTRIAL DEVEL 168-AQUATIC CENTER CAMPAIGN F 189-LIBRARY TRUST FUND 190-P S SHARE FUND 190-P S SHARE FUND 192-FIRE ENTERPRISE TRUST 203-06 ELECTRIC SUBSTATION RE 208-WW/SEWER REVENUE BOND SIN 208-WW/SEWER REVENUE BOND SIN 214-GO CP BONDS SERIES 2011A 216-GO CP BONDS SERIES 2011B 220-GO BOND SERIES 2011B 220-GO BOND DEBT SERVICE 224-GO BOND DEBT SERVICE 224-GO BOND DEBT SERVICE 224-GO BOND SERIES 2021 228-GO BOND SERIES 2023 316-GO 2021 CP 317-GO CP 2023 318-ARPA 2021 319-INDUSTRIAL FEEDER PROJECT 500-CEMETERY TRUST FUND 600-WATER OPERATING	362, 317.18CR 45, 847.70CR 3, 737.01CR 370, 761.96CR 153, 329.97CR 150, 223.40CR 576, 279.12 16, 508.95CR 44, 328.74CR 202, 414.50CR 518, 726.37CR 132, 879.72CR 1,049.52CR 1,763.40CR 88, 201.93CR 29, 532.35CR 519.03CR 218, 440.00CR	193, 052.68CR 302, 110.35CR 17, 859.61CR 175, 272.76CR 144, 793.65CR 77, 954.94CR 0.00 238.92CR 3, 147.10CR 49, 906.95CR 98, 664.64CR 176, 398.90CR 58, 079.25CR 13, 482.12CR 13, 482.12CR 10, 661.47CR 51, 439.67CR	64,969.60 214,618.75 14,147.94 151,409.74 230,926.23 41,210.67 0.00 0.00 35,890.44 13,700.00 0	490,400.26 133,339.30 7,448.68 394,624.98 67,197.39 186,967.67 576,279.12 16,747.87 47,475.84 216,431.01 603,691.01 309,278.62 309,278.62 59,128.77 15,573.21 42,424.87 135,141.60
110-ROAD USE TAX FUND 112-TRUST AND AGENCY FUND 119-Emergency Fund 121-LOCAL OPTION TAX 125-TIF SPECIAL REVENUE FUND 160-ECONOMIC/INDUSTRIAL DEVEL 168-AQUATIC CENTER CAMPAIGN F 189-LIBRARY TRUST FUND 190-P S SHARE FUND 190-P S SHARE FUND 192-FIRE ENTERPRISE TRUST 203-06 ELECTRIC SUBSTATION RE 208-WW/SEWER REVENUE BOND SIN 208-WW/SEWER REVENUE BOND SIN 214-GO CP BONDS SERIES 2011A 216-GO CP BONDS SERIES 2011B 220-GO BOND SERIES 2011B 220-GO BOND SERIES 2012 224-GO BOND DEBT SERVICE 224-GO BOND DEBT SERVICE 224-GO BOND SERIES 2021 228-GO BOND SERIES 2023 316-GO 2021 CP 317-GO CP 2023 318-ARPA 2021 319-INDUSTRIAL FEEDER PROJECT 500-CEMETERY TRUST FUND 600-WATER OPERATING	362, 317.18CR 45, 847.70CR 3, 737.01CR 370, 761.96CR 153, 329.97CR 150, 223.40CR 576, 279.12 16, 508.95CR 44, 328.74CR 202, 414.50CR 518, 726.37CR 132, 879.72CR 1,049.52CR 1,763.40CR 88, 201.93CR 29, 532.35CR 519.03CR 218, 440.00CR	193, 052.68CR 302, 110.35CR 17, 859.61CR 175, 272.76CR 144, 793.65CR 77, 954.94CR 0.00 238.92CR 3, 147.10CR 49, 906.95CR 98, 664.64CR 176, 398.90CR 58, 079.25CR 13, 482.12CR 13, 482.12CR 10, 661.47CR 51, 439.67CR	64,969.60 214,618.75 14,147.94 151,409.74 230,926.23 41,210.67 0.00 0.00 35,890.44 13,700.00 0	133, 339.30 7, 448.68 394, 624.98 67, 197.39 186, 967.67 576, 279.12 16, 747.87 47, 475.84 216, 431.01 309, 278.62 309, 278.62 59, 128.77 15, 573.21 42, 424.87 135, 141.60
112-TRUST AND AGENCY FUND 119-Emergency Fund 121-LOCAL OPTION TAX 125-TIF SPECIAL REVENUE FUND 160-ECONOMIC/INDUSTRIAL DEVEL 168-AQUATIC CENTER CAMPAIGN F 189-LIBRARY TRUST FUND 190-F S SHARE FUND 192-FIRE ENTERPRISE TRUST 203-06 ELECTRIC SUBSTATION RE 208-WW/SEWER REVENUE BOND SIN 208-WW/SEWER REVENUE BOND SIN 208-WW/SEWER REVENUE BOND SIN 214-GO CP BONDS SERIES 2011A 216-GO CP BONDS SERIES 2011B 220-GO BONDS SERIES 2011B 220-GO BOND SERIES 2012B 222-GO BOND DEBT SERVICE 224-GO BOND DEBT SERVICE 224-GO BOND DEBT SERVICE 224-GO BOND SERIES 2021 228-GO BOND SERIES 2023 316-GO 2021 CP 317-GO CP 2023 3, 318-ARPA 2021 319-INDUSTRIAL FEEDER PROJECT 500-CEMETERY TRUST FUND 600-WATER OPERATING	45,847.70CR 3,737.01CR 370,761.96CR 153,329.97CR 150,223.40CR 576,279.12 16,508.95CR 44,328.74CR 202,414.50CR 518,726.37CR 132,879.72CR 1,049.52CR 1,763.40CR 88,201.93CR 29,532.35CR 519.03CR 218,440.00CR	17,859.61CR 175,272.76CR 144,793.65CR 77,954.94CR 0.00 238.92CR 3,147.10CR 49,906.95CR 98,664.64CR 176,398.90CR 176,398.90CR 13,482.12CR 13,482.12CR 40,661.47CR 51,439.67CR	14, 147.94 $151, 409.74$ $230, 926.23$ $41, 210.67$ 0.00 0.00 $35, 890.44$ $13, 700.00$ 0.00 0.00 0.00 427.50 0.00 $4, 500.00$ $14, 501.25$	7,448.66 394,624.98 67,197.39 186,967.67 576,279.12 16,747.87 47,475.84 216,431.01 309,278.62 309,278.62 59,128.77 15,573.21 42,424.87 135,141.60
119-Emergency Fund 121-LOCAL OPTION TAX 125-TIF SPECIAL REVENUE FUND 160-ECONOMIC/INDUSTRIAL DEVEL 168-AQUATIC CENTER CAMPAIGN F 189-LIBRARY TRUST FUND 190-P S SHARE FUND 192-FIRE ENTERRRISE TRUST 203-06 ELECTRIC SUBSTATION RE 208-WW/SEWER REVENUE BOND SIN 208-WW/SEWER REVENUE BOND SIN 208-WW/SEWER REVENUE BOND SIN 214-GO CP BONDS SERIES 2011A 216-GO CP BONDS SERIES 2011B 220-GO BONDS SERIES 2011B 220-GO BOND SERIES 2011B 220-GO BOND DEBT SERVICE 224-GO BOND DEBT SERVICE 224-GO BOND SERIES 2021 228-GO BOND SERIES 2021 228-GO BOND SERIES 2023 316-GO 2021 CP 317-GO CP 2023 318-ARPA 2021 319-INDUSTRIAL FEEDER PROJECT 500-CEMETERY TRUST FUND 600-WATER OPERATING	3,737.01CR 370,761.96CR 153,329.97CR 150,223.40CR 576,279.12 16,508.95CR 44,328.74CR 202,414.50CR 518,726.37CR 132,879.72CR 1,049.52CR 1,763.40CR 88,201.93CR 29,532.35CR 519.03CR 218,440.00CR	17,859.61CR 175,272.76CR 144,793.65CR 77,954.94CR 0.00 238.92CR 3,147.10CR 49,906.95CR 98,664.64CR 176,398.90CR 176,398.90CR 13,482.12CR 13,482.12CR 40,661.47CR 51,439.67CR	14, 147.94 $151, 409.74$ $230, 926.23$ $41, 210.67$ 0.00 0.00 $35, 890.44$ $13, 700.00$ 0.00 0.00 0.00 427.50 0.00 $4, 500.00$ $14, 501.25$	394,624.98 67,197.39 186,967.67 576,279.12 16,747.87 47,475.84 216,431.01 309,278.62 309,278.62 59,128.77 15,573.21 42,424.87 135,141.60
121-LOCAL OPTION TAX 125-TIF SPECIAL REVENUE FUND 160-ECONOMIC/INDUSTRIAL DEVEL 168-AQUATIC CENTER CAMPAIGN F 189-LIBRARY TRUST FUND 190-P S SHARE FUND 192-FIRE ENTERPRISE TRUST 203-06 ELECTRIC SUBSTATION RE 208-WW/SEWER REVENUE BOND SIN 208-WW/SEWER REVENUE BOND SIN 214-GO CP BONDS SERIES 2011A 216-GO CP BONDS SERIES 2011A 220-GO BOND SERIES 2011B 220-GO BOND SERIES 2011B 220-GO BOND SERIES 2011B 224-GO BOND DEBT SERVICE 224-GO BOND DEBT SERVICE 224-GO BOND SERIES 2021 228-GO BOND SERIES 2021 228-GO BOND SERIES 2023 316-GO 2021 CP 317-GO CP 2023 318-ARPA 2021 319-INDUSTRIAL FEEDER PROJECT 500-CEMETERY TRUST FUND 600-WATER OPERATING	370,761.96CR 153,329.97CR 150,223.40CR 576,279.12 16,508.95CR 44,328.74CR 202,414.50CR 518,72C.37CR 132,879.72CR 1,049.52CR 2,518.59CR 1,763.40CR 88,201.93CR 29,532.35CR 519.03CR 218,440.00CR	175, 272.76CR 144, 793.65CR 77, 954.94CR 0.00 238.92CR 3, 147.10CR 49, 906.95CR 98, 664.64CR 176, 398.90CR 176, 398.90CR 13, 482.12CR 40, 661.47CR 51, 439.67CR 109, 496.17CR	151, 409.74 230, 926.23 41, 210.67 0.00 0.00 35, 890.44 13, 700.00 0.00 0.00 0.00 427.50 0.00 4, 500.00 14, 501.25	394,624.98 67,197.39 186,967.67 576,279.12 16,747.87 47,475.84 216,431.01 309,278.62 309,278.62 59,128.77 15,573.21 42,424.87 135,141.60
125-TIF SPECIAL REVENUE FUND 160-ECONOMIC/INDUSTRIAL DEVEL 168-AQUATIC CENTER CAMPAIGN F 189-LIBRARY TRUST FUND 190-P S SHARE FUND 192-FIRE ENTERPRISE TRUST 203-06 ELECTRIC SUBSTATION RE 208-WW/SEWER REVENUE BOND SIN 208-WW/SEWER REVENUE BOND SIN 214-G0 CP BONDS SERIES 2011A 216-G0 CP BONDS SERIES 2011B 220-G0 BOND 2015 DEBT SERVICE 224-G0 BOND DEBT SERVICE 224-G0 BOND DEBT SERVICE 224-G0 BOND SERIES 2021 228-G0 BOND SERIES 2021 228-G0 BOND SERIES 2023 316-G0 2021 CP 317-G0 CP 2023 318-ARPA 2021 319-INDUSTRIAL FEEDER PROJECT 500-CEMETERY TRUST FUND 600-WATER OPERATING	153, 329.97CR 150, 223.40CR 576, 279.12 16, 508.95CR 44, 328.74CR 202, 414.50CR 518, 726.37CR 132, 879.72CR 13, 049.52CR 2, 518.59CR 1, 763.40CR 88, 201.93CR 29, 532.35CR 519.03CR 218, 440.00CR	144,793.65CR 77,954.94CR 0.00 238.92CR 3,147.10CR 49,906.95CR 98,664.64CR 176,398.90CR 176,398.90CR 176,398.90CR 13,482.12CR 13,482.12CR 40,661.47CR 51,439.67CR 109,496.17CR	230,926.23 41,210.67 0.00 0.00 35,890.44 13,700.00 0.00 0.00 427.50 0.00 4,500.00 14,501.25	186,967.67 576,279.12 16,747.87 47,475.84 216,431.01 603,691.01 309,278.62 309,278.62 59,128.77 15,573.21 42,424.87 135,141.60
160-ECONOMIC/INDUSTRIAL DEVEL 160-ECONOMIC/INDUSTRIAL DEVEL 168-AQUATIC CENTER CAMPAIGN F 189-LIBRARY TRUST FUND 192-FIRE ENTERPRISE TRUST 203-06 ELECTRIC SUBSTATION RE 208-WW/SEWER REVENUE BOND SIN 208-WW/SEWER REVENUE BOND SIN 214-G0 CP BONDS SERIES 2011A 216-G0 CP BONDS SERIES 2011B 220-G0 BOND 2013 DEBT SRVC 222-G0 BOND 2015 DEBT SERVICE 224-G0 BOND DEBT SERVICE 224-G0 BOND SERIES 2021 228-G0 BOND SERIES 2021 228-G0 BOND SERIES 2023 316-G0 2021 CP 317-G0 CP 2023 318-ARPA 2021 319-INDUSTRIAL FEEDER PROJECT 500-CEMETERY TRUST FUND 600-WATER OPERATING	150, 223.40CR 576, 279.12 16, 508.95CR 44, 328.74CR 202, 414.50CR 518, 726.37CR 132, 879.72CR 1, 049.52CR 2, 518.59CR 1, 763.40CR 88, 201.93CR 29, 532.35CR 519.03CR 218, 440.00CR	77,954.94CR 0.00 238.92CR 3,147.10CR 49,906.95CR 98,664.64CR 176,398.90CR 176,398.90CR 13,492.12CR 13,482.12CR 40,661.47CR 51,439.67CR 109,496.17CR	$\begin{array}{c} 41,210.67\\ 0.00\\ 0.00\\ 35,890.44\\ 13,700.00\\ 0.00\\ 0.00\\ 0.00\\ 427.50\\ 0.00\\ 427.50\\ 0.00\\ 4,500.00\\ 14,501.25\\ \end{array}$	186,967.67 576,279.12 16,747.87 47,475.84 216,431.01 603,691.01 309,278.62 309,278.62 59,128.77 15,573.21 42,424.87 135,141.60
168-AQUATIC CENTER CAMPAIGN F 189-LIBRARY TRUST FUND 190-P S SHARE FUND 192-FIRE ENTERPRISE TRUST 203-06 ELECTRIC SUBSTATION RE 208-WW/SEWER REVENUE BOND SIN 208-WW/SEWER REVENUE BOND SIN 214-G0 CP BONDS SERIES 2011A 216-G0 CP BONDS SERIES 2011B 220-G0 BOND 2015 DEBT SERVICE 224-G0 BOND DEBT SERVICE 224-G0 BOND DEBT SERVICE 224-G0 BOND SERIES 2021 228-G0 BOND SERIES 2021 228-G0 BOND SERIES 2023 316-G0 2021 CP 317-G0 CP 2023 318-ARPA 2021 319-INDUSTRIAL FEEDER PROJECT 500-CEMETERY TRUST FUND 600-WATER OPERATING	576,279.12 16,508.95CR 44,328.74CR 202,414.50CR 518,726.37CR 132,879.72CR 1,049.52CR 2,518.59CR 1,763.40CR 88,201.93CR 29,532.35CR 519.03CR 218,440.00CR	0.00 238.92CR 3,147.10CR 49,906.95CR 98,664.64CR 176,398.90CR 176,398.90CR 58,079.25CR 13,482.12CR 40,661.47CR 51,439.67CR 109,496.17CR	0.00 0.00 35,890.44 13,700.00 0.00 0.00 427.50 0.00 4,500.00 14,501.25	576,279.12 16,747.87 47,475.84 216,431.01 603,691.01 309,278.62 59,128.77 15,573.21 42,424.87 135,141.60
189-LIBRARY TRUST FUND 190-P S SHARE FUND 192-FIRE ENTERPRISE TRUST 203-06 ELECTRIC SUBSTATION RE 208-WW/SEWER REVENUE BOND SIN 208-WW/SEWER REVENUE BOND SIN 214-G0 CP BONDS SERIES 2011A 216-G0 CP BONDS SERIES 2011B 220-G0 BOND 2015 DEBT SERVICE 224-G0 BOND DEBT SERVICE 224-G0 BOND DEBT SERVICE 224-G0 BOND SERIES 2021 228-G0 BOND SERIES 2021 228-G0 BOND SERIES 2023 316-G0 2021 CP 317-G0 CP 2023 318-ARPA 2021 319-INDUSTRIAL FEEDER PROJECT 500-CEMETERY TRUST FUND 600-WATER OPERATING	16,508.95CR 44,328.74CR 202,414.50CR 518,726.37CR 132,879.72CR 1,049.52CR 1,763.40CR 88,201.93CR 29,532.35CR 519.03CR 218,440.00CR	238.92CR 3,147.10CR 49,906.95CR 98,664.64CR 176,398.90CR 176,398.90CR 58,079.25CR 13,482.12CR 40,661.47CR 51,439.67CR 109,496.17CR	0.00 0.00 35,890.44 13,700.00 0.00 0.00 427.50 0.00 4,500.00 14,501.25	16,747.87 47,475.84 216,431.01 603,691.01 309,278.62 309,278.62 59,128.77 15,573.21 42,424.87 135,141.60
190-P S SHARE FUND 192-FIRE ENTERPRISE TRUST 203-06 ELECTRIC SUBSTATION RE 208-WW/SEWER REVENUE BOND SIN 208-WW/SEWER REVENUE BOND SIN 214-G0 CP BONDS SERIES 2011A 216-G0 CP BONDS SERIES 2011B 220-G0 BOND 2015 DEBT SERVICE 224-G0 BOND DEBT SERVICE 224-G0 BOND DEBT SERVICE 224-G0 BOND SERIES 2021 228-G0 BOND SERIES 2021 228-G0 BOND SERIES 2023 316-G0 2021 CP 317-G0 CP 2023 318-ARPA 2021 319-INDUSTRIAL FEDER PROJECT 500-CEMETERY TRUST FUND 600-WATER OPERATING	44, 328.74CR 202, 414.50CR 518, 726.37CR 132, 879.72CR 1,049.52CR 1,763.40CR 88,201.93CR 29,532.35CR 519.03CR 218,440.00CR	3,147.10CR 49,906.95CR 98,664.64CR 176,398.90CR 176,398.90CR 58,079.25CR 13,482.12CR 40,661.47CR 51,439.67CR 109,496.17CR	0.00 35,890.44 13,700.00 0.00 0.00 427.50 0.00 4,500.00 14,501.25	47,475.84 216,431.01 603,691.01 309,278.62 309,278.62 59,128.77 15,573.21 42,424.87 135,141.60
192-FIRE ENTERPRISE TRUST 203-06 ELECTRIC SUBSTATION RE 208-WW/SEWER REVENUE BOND SIN 209-WW/SEWER REVENUE BOND SIN 214-G0 CP BONDS SERIES 2011A 216-G0 CP BONDS SERIES 2011B 220-G0 BOND SERIES 2011B 220-G0 BOND DEBT SERVICE 224-G0 BOND DEBT SERVICE 224-G0 BOND DEBT SERVICE 224-G0 BOND SERIES 2021 228-G0 BOND SERIES 2021 228-G0 BOND SERIES 2023 316-G0 2021 CP 317-G0 CP 2023 318-ARPA 2021 319-INDUSTRIAL FEDER PROJECT 500-CEMETERY TRUST FUND 600-WATER OPERATING	202,414.50CR 518,726.37CR 132,879.72CR 1,049.52CR 1,763.40CR 88,201.93CR 29,532.35CR 519.03CR 218,440.00CR	49,906.95CR 98,664.64CR 176,398.90CR 176,398.90CR 13,482.12CR 40,661.47CR 51,439.67CR 109,496.17CR	35,890.44 13,700.00 0.00 0.00 427.50 0.00 4,500.00 14,501.25	216,431.01 603,691.01 309,278.62 309,278.62 59,128.77 15,573.21 42,424.87 135,141.60
203-06 ELECTRIC SUBSTATION RE 203-06 ELECTRIC SUBSTATION RE 208-WW/SEWER REVENUE BOND SIN 208-WW/SEWER REVENUE BOND SIN 214-GO CP BONDS SERIES 2011B 220-GO BONDS 2013 DEBT SRVC 222-GO BOND 2015 DEBT SERVICE 224-GO BOND DEBT SERVICE 224-GO BOND SERIES 2021 228-GO BOND SERIES 2023 316-GO 2021 CP 317-GO CP 2023 318-ARPA 2021 319-INDUSTRIAL FEEDER PROJECT 500-CEMETERY TRUST FUND 600-WATER OPERATING	518,726.37CR 132,879.72CR 132,879.72CR 1,049.52CR 2,518.59CR 1,763.40CR 88,201.93CR 29,532.35CR 519.03CR 218,440.00CR	98,664.64CR 176,398.90CR 176,398.90CR 58,079.25CR 13,482.12CR 40,661.47CR 51,439.67CR 109,496.17CR	13,700.00 0.00 0.00 427.50 0.00 4,500.00 14,501.25	603,691.01 309,278.62 309,278.62 59,128.77 15,573.21 42,424.87 135,141.60
2006 - WW/SEWER REVENUE BOND SIN 2008 - WW/SEWER REVENUE BOND SIN 2014-GO CP BONDS SERIES 2011A 216-GO CP BONDS SERIES 2011B 220-GO BOND 2015 DEBT SERVICE 222-GO BOND DEBT SERVICE 224-GO BOND DEBT SERVICE 226-GO BOND SERIES 2021 228-GO BOND SERIES 2023 316-GO 2021 CP 317-GO CP 2023 318-ARPA 2021 319-INDUSTRIAL FEEDER PROJECT 500-CEMETERY TRUST FUND 600-WATER OPERATING	132,879.72CR 132,879.72CR 1,049.52CR 2,518.59CR 1,763.40CR 88,201.93CR 29,532.35CR 519.03CR 218,440.00CR	176, 398.90CR 176, 398.90CR 58,079.25CR 13,482.12CR 40,661.47CR 51,439.67CR 109,496.17CR	0.00 0.00 427.50 0.00 4,500.00 14,501.25	309,278.62 309,278.62 59,128.77 15,573.21 42,424.87 135,141.60
208-WW/SEWER REVENUE BOND SIN 214-GO CP BONDS SERIES 2011A 216-GO CP BONDS SERIES 2011B 220-GO BOND 2015 DEBT SERVICE 224-GO BOND DEBT SERVICE 224-GO BOND SERIES 2021 228-GO BOND SERIES 2023 316-GO 2021 CP 317-GO CP 2023 318-ARPA 2021 319-INDUSTRIAL FEEDER PROJECT 500-CEMETERY TRUST FUND 600-WATER OPERATING	132,879.72CR 1,049.52CR 2,518.59CR 1,763.40CR 88,201.93CR 29,532.35CR 519.03CR 218,440.00CR	176, 398.90CR 58,079.25CR 13,482.12CR 40,661.47CR 51,439.67CR 109,496.17CR	0.00 0.00 427.50 0.00 4,500.00 14,501.25	309,278.62 59,128.77 15,573.21 42,424.87 135,141.60
214-GO CP BONDS SERIES 2011A 214-GO CP BONDS SERIES 2011B 220-GO BONDS 2013 DEBT SRVC 222-GO BOND 2015 DEBT SERVICE 224-GO BOND DEBT SERVICE 224-GO BOND SERIES 2021 228-GO BOND SERIES 2023 316-GO 2021 CP 317-GO CP 2023 318-ARPA 2021 319-INDUSTRIAL FEEDER PROJECT 500-CEMETERY TRUST FUND 500-WATER OPERATING	1,049.52CR 2,518.59CR 1,763.40CR 88,201.93CR 29,532.35CR 519.03CR 218,440.00CR	58,079.25CR 13,482.12CR 40,661.47CR 51,439.67CR 109,496.17CR	0.00 427.50 0.00 4,500.00 14,501.25	59,128.77 15,573.21 42,424.87 135,141.60
216-GO CP BONDS SERIES 2011B 220-GO BONDS 2013 DEBT SRVC 222-GO BOND 2015 DEBT SERVICE 224-GO BOND DEBT SERVICE 226-GO BOND SERIES 2021 228-GO BOND SERIES 2023 316-GO 2021 CP 317-GO CP 2023 3, 318-ARPA 2021 319-INDUSTRIAL FEEDER PROJECT 500-CEMETERY TRUST FUND 500-WATER OPERATING	2,518.59CR 1,763.40CR 88,201.93CR 29,532.35CR 519.03CR 218,440.00CR	13,482.12CR 40,661.47CR 51,439.67CR 109,496.17CR	427.50 0.00 4,500.00 14,501.25	15,573.21 42,424.87 135,141.60
220-GO BONDS 2013 DEBT SRVC 222-GO BOND 2015 DEBT SERVICE 224-GO BOND DEBT SERVICE 226-GO BOND SERIES 2021 228-GO BOND SERIES 2023 316-GO 2021 CP 317-GO CP 2023 318-ARPA 2021 319-INDUSTRIAL FEEDER PROJECT 500-CEMETERY TRUST FUND 500-WATER OPERATING	1,763.40CR 88,201.93CR 29,532.35CR 519.03CR 218,440.00CR	40,661.47CR 51,439.67CR 109,496.17CR	0.00 4,500.00 14,501.25	42,424.87 135,141.60
222-GO BOND 2015 DEBT SERVICE 224-GO BOND DEBT SERVICE 226-GO BOND SERIES 2021 228-GO BOND SERIES 2023 316-GO 2021 CP 317-GO CP 2023 318-ARPA 2021 319-INDUSTRIAL FEEDER PROJECT 500-CEMETERY TRUST FUND 500-WATER OPERATING	88,201.93CR 29,532.35CR 519.03CR 218,440.00CR	51,439.67CR 109,496.17CR	4,500.00 14,501.25	135,141.60
224-GO BOND DEBT SERVICE 226-GO BOND SERIES 2021 228-GO BOND SERIES 2023 316-GO 2021 CP 317-GO CP 2023 318-ARPA 2021 319-INDUSTRIAL FEEDER PROJECT 500-CEMETERY TRUST FUND 500-WATER OPERATING	29,532.35CR 519.03CR 218,440.00CR	109,496.17CR	14,501.25	
226-GO BOND SERIES 2021 228-GO BOND SERIES 2023 116-GO 2021 CP 117-GO CP 2023 3,18-ARPA 2021 119-INDUSTRIAL FEEDER PROJECT 500-CEMETERY TRUST FUND 500-WATER OPERATING	519.03CR 218,440.00CR		24124 (15 • 03 F) (24 40 (24 F) 40 (24 F)	
28-GO BOND SERIES 2023 16-GO 2021 CP 17-GO CP 2023 19-INDUSTRIAL FEEDER PROJECT 100-CEMETERY TRUST FUND 100-WATER OPERATING	218,440.00CR	125.737.76CR		22400 2020 2020 2020 2020
16-GO 2021 CP 17-GO CP 2023 18-ARPA 2021 19-INDUSTRIAL FEEDER PROJECT 00-CEMETERY TRUST FUND 00-WATER OPERATING				115,776.7
117-GO CP 2023 3, 118-ARPA 2021 119-INDUSTRIAL FEEDER PROJECT 100-CEMETERY TRUST FUND 100-WATER OPERATING		701.69CR	71,913.34	147,228.3
018-ARPA 2021 19-INDUSTRIAL FEEDER PROJECT 500-CEMETERY TRUST FUND 500-WATER OPERATING		0.00	13,898.50	13,898.5
119-INDUSTRIAL FEEDER PROJECT 500-CEMETERY TRUST FUND 500-WATER OPERATING	226,510.60CR		3,035,942.38	663,171.7
00-CEMETERY TRUST FUND 00-WATER OPERATING	479,202.24CR	2,346.89CR	125,798.50	355,750.6
00-WATER OPERATING	646,955.20	0.00	0.00	646,955.2
	118,556.49CR	750.00CR	0.00	119,306.4
	682,718.91CR	310,409.40CR	185,616.72	807,511.5
10-WASTEWATER/ARA SEWER REVE	476,747.64CR		342,385.88	500,804.3
30-ELECTRIC OPERATING	398,752.66CR	2,279,631.50CR		504,944.4
31-ELECTRIC DEVELOPMENT	9,109.04CR	55.96CR	0.00	9,165.0
32-ELECTRIC RENEWAL/REPLACEM	397,688.71CR	2,443.14CR	0.00	400,131.8
33-ELECTRIC RESERVE	434,990.87CR	3,404.16CR	0.00	438,395.0
534-ELECTRIC BOND/INT RESERVE	284,774.61CR	4,317.36CR	0.00	289,091.9
40-GAS OPERATING	255,416.27CR	243,045.91CR	319,538.10	178,924.0
41-GAS D.E.I.	16,727.73CR	200.64CR	0.00	16,928.3
60-AIRPORT OPERATING	77,599.90CR	31,024.43CR	19,125.54	89,498.7
70-GARBAGE COLLECTION	134,476.70CR	269,604.01CR	263,838.56	140,242.1
40-STORM WATER	317,653.67CR	45,488.28CR	15,283.04	347,858.9
10-CENTRAL GARAGE	28,309.85CR	187,258.97CR	105,975.23	109,593.5
20-PSF HEALTH INSURANCE	65,714.83CR	42,038.81CR	45,410.89	62,342.7
35-ADMINISTRATIVE SERVICES	2,768.42CR	277,061.58CR	205,358.63	74,471.3
60-PAYROLL ACCOUNT	1,305.19CR	0.00	0.00	1,305.1
950-ELECTRIC METER DEPOSITS	13,563.27CR	4,803.96CR	5,520.00	12,847.2
951-WATER METER DEPOSITS	3,104.38CR	2,453.27CR	2,480.00	3,077.6
952-GAS METER DEPOSITS	10,019.42CR			11,331.2
AND TOTAL FUND BALANCE 9,		3,786.82CR		

*** END OF REPORT ***

CITY OF TIPTON REVENUE AND EXPENDITURES REPORT (UNAUDITED)

AS OF: NOVEMBER 30TH, 2023

% OF YEAR COMPLETED: 41.67

	PRIOR YEAR BUDGET	PRIOR YEAR Y-T-D	CURRENT BUDGET	CURRENT PERIOD	CURRENT YTD ACTUAL	BUDGET BALANCE	€ OF BUDGET
001-GENERAL GOVERNMENT							
TOTAL REVENUE	3,363,914.9	1 1,539,859.23	3,279,873.60	228,006.00	1 /03 011 35	1,786,862.25	45 50
TOTAL EXPENDITURES	3,434,668.9		3,414,373.81	245,274.38	1,291,335.40	2,123,038.41	45.52
REVENUES OVER/ (UNDER) EXPENDITURES	(70,754.03			17,268.38)	201, 675.95(<u> </u>
110-ROAD USE TAX FUND							
TOTAL REVENUE	400,760.15	185,970.79	531,862.19	35,606.10	102 052 60	220 000 51	
TOTAL EXPENDITURES	280,014.71		653,193.49	15,508.50	193,052.68	338,809.51	36.30
REVENUES OVER/ (UNDER) EXPENDITURES	120,745.44			20,097.60	<u>64,969.60</u> 128,083.08(<u>588,223.89</u> 249,414.38)	<u>9.95</u> 105.56-
112-TRUST AND AGENCY FUND							
TOTAL REVENUE	515,085.00	258,358.46	571,235.00	35 020 45	200 110 05		
TOTAL EXPENDITURES	515,085.00		571,235.00	35,020.45	302,110.35	269,124.65	52.89
REVENUES OVER/ (UNDER) EXPENDITURES	0.00		0.00 (42,923.75	214,618.75	356,616.25	37.57
	0.00	43,739.71	0.00 (7,903.30)	87,491.60(87,491.60)	0.00
119-Emergency Fund							
TOTAL REVENUE	33,955.00	17,055.36	31,865.00	1,804.38	17,859.61	14,005.39	56.05
TOTAL EXPENDITURES	33,955.00	14,147.94	31,865.00	2,829.58	14,147.94	17,717.06	44.40
REVENUES OVER/(UNDER) EXPENDITURES	0.00	2,907.42	0.00 (1,025.20)	3,711.67(3,711.67)	0.00
121-LOCAL OPTION TAX				10			
TOTAL REVENUE	303, 322.00	159,091.83	360,000.00	36,008.34	175,272.76	184,727.24	48.69
TOTAL EXPENDITURES	700,000.00	125,000.00	450,000.00	27,161.25	151,409.74	298,590.26	33.65
REVENUES OVER/(UNDER) EXPENDITURES	(396,678.00)	34,091.83 (90,000.00)	8,847.09	23,863.02(113,863.02)	26.51-
125-TIF SPECIAL REVENUE FUND							
TOTAL REVENUE	249,251.00	115,370.97	250,902.00	20,037.19	144,793.65	106,108.35	57.71
TOTAL EXPENDITURES	249,251.00	80,926.25	250,902.00	16,185.25	230, 926.23	19,975.77	92.04
REVENUES OVER/(UNDER) EXPENDITURES	0.00	34,444.72	0.00	3,851.94 (86,132.58)	86,132.58	0.00
160-ECONOMIC/INDUSTRIAL DEVEL							
TOTAL REVENUE	173,205.00	82,317.22	103,418.00	11,386.31	77,954.94	25 462 06	75.00
TOTAL EXPENDITURES	485,945.00	330,568.94	145,000.00	7,500.00	41,210.67	25,463.06	75.38
REVENUES OVER/(UNDER) EXPENDITURES	(312,740.00(41,582.00)	3,886.31	36,744.27(<u>103,789.33</u> 78,326.27)	28.42 88.37-
168-AQUATIC CENTER CAMPAIGN F							
189-LIBRARY TRUST FUND							
TOTAL REVENUE	0.00	975.21	0.00	22.80	238.92(220 021	0.00
REVENUES OVER/ (UNDER) EXPENDITURES	0.00	975.21	0.00	22.80	238.92(238.92)	0.00
			0100	22.00	230.92(238.92)	0.00

.

12-14-2023 02:58 PM

CITY OF TIPTON REVENUE AND EXPENDITURES REPORT (UNAUDITED) AS OF: NOVEMBER 30TH, 2023 PAGE: 2

% OF YEAR COMPLETED: 41.67

	PRIOR YEAR BUDGET	PRIOR YEAR Y-T-D	CURRENT BUDGET	CURRENT PERIOD	CURRENT YTD ACTUAL	BUDGET BALANCE	% OF BUDGET
190-P S SHARE FUND		0 012 00	2,000.00	1,420.83	3,147.10(1,147.10)	157.36
TOTAL REVENUE	2,000.00	2,213.98	2,000.00	0.00	0.00	2,000.00	0.00
TOTAL EXPENDITURES	2,000.00	2,213.98	0.00	1,420.83	3,147.10(3,147.10)	0.00
REVENUES OVER/(UNDER) EXPENDITURES	0.00	2,213.30	0.00				
192-FIRE ENTERPRISE TRUST		40,005,30	105,054.00	30,331.91	49,906.95	55,147.05	47.51
TOTAL REVENUE	102,269.04	49,995.38	65,587.00	7,178.08	35,890.44	29,696.56	54.72
TOTAL EXPENDITURES	86,137.00	35,890.44	39,467.00	23, 153.83	14,016.51	25,450.49	35.51
REVENUES OVER/ (UNDER) EXPENDITURES	16,132.04	14,104.94	39,467.00	23/133.05	11,01000		
203-06 ELECTRIC SUBSTATION RE			007 000 00	19,739.97	98,664.64	129,235.36	43.29
TOTAL REVENUE	228,360.00	98,797.34	227,900.00	13,700.00	13,700.00	214,200.00	6.01
TOTAL EXPENDITURES	228,360.00	16,430.00	227,900.00	6,039.97	84,964.64(84,964.64)	0.00
REVENUES OVER/(UNDER) EXPENDITURES	0.00	82,367.34	0.00	0,039.97	04/504.04(100
208-WW/SEWER REVENUE BOND SIN				35,353.73	176,398.90	235,989.10	42.77
TOTAL REVENUE	419,881.00	176,346.19	412,388.00	• • • • • • • • • • • • • • • • • • • •	0.00	412,388.00	0.00
TOTAL EXPENDITURES	419,881.00	0.00	412,388.00	0.00	176,398.90(176,398.90)	0.00
REVENUES OVER/ (UNDER) EXPENDITURES	0.00	176,346.19	0.00	35,353.73	170,390.90(110,550.50	
208-WW/SEWER REVENUE BOND SIN				35,353.73	176,398.90	235,989.10	42.77
TOTAL REVENUE	419,881.00	176,346.19	412,388.00		0.00	412,388.00	0.00
TOTAL EXPENDITURES	419,881.00	0.00	412,388.00	0.00	176,398.90(176,398.90)	0.00
REVENUES OVER/(UNDER) EXPENDITURES	0.00	176,346.19	0.00	33, 333, 73	1707550150(
214-GO CP BONDS SERIES 2011A			2.00	11 207 07	58,079.25(58,079.25)	0.00
TOTAL REVENUE	222,380.00	99,899.06	0.00	11,397.87 0.00	0.00	0.00	0.00
TOTAL EXPENDITURES	222,380.00	3,440.00	0.00	11,397.87	58,079.25(58,079.25)	0.00
REVENUES OVER/ (UNDER) EXPENDITURES	0.00	96,459.06	0.00	11,557.07	567015120(
216-GO CP BONDS SERIES 2011B					12 402 12	17,872.88	43.00
TOTAL REVENUE	32,210.00	13,482.44	31,355.00	2,702.48	13,482.12	30,927.50	1.36
TOTAL EXPENDITURES	32,210.00	855.00	31,355.00	427.50	427.50	13,054.62)	0.00
REVENUES OVER/(UNDER) EXPENDITURES	0.00	12,627.44	0.00	2,274.98	13,054.62(15,054.02)	0.00
220-GO BONDS 2013 DEBT SRVC			21000		40,661.47(40,661.47)	0.00
TOTAL REVENUE	97,210.00	40,654.32	0.00	8,150.72	40,661.47(0.00	0.00
TOTAL EXPENDITURES	97,210.00	855.00	0.00	0.00	40,661.47(40,661.47)	0.00
REVENUES OVER/ (UNDER) EXPENDITURES	0.00	39,799.32	0.00	8,150.72	40,001.47(40,001.477	5.00
222-GO BOND 2015 DEBT SERVICE					E1 430 67	53,062.33	49.22
TOTAL REVENUE	106,877.00	49,910.38	104,502.00	7,355.94	51,439.67	100,002.00	4.31
TOTAL EXPENDITURES	106,877.00	5,687.50	104,502.00	4,500.00	4,500.00	46,939.67)	0.00
REVENUES OVER/(UNDER) EXPENDITURES	0.00	44,222.88	0.00	2,855.94	46,939.67(40,339.07	0.00

CITY OF TIPTON REVENUE AND EXPENDITURES REPORT (UNAUDITED) AS OF: NOVEMBER 30TH, 2023

% OF YEAR COMPLETED: 41.67

	PRIOR YEAR BUDGET	PRIOR YEAR Y-T-D	CURRENT BUDGET	CURRENT PERIOD	CURRENT YTD ACTUAL	BUDGET BALANCE	१ OF BUDGET
224-GO BOND DEBT SERVICE							
TOTAL REVENUE	178,952.50	84,650.78	179,603.00	16,797.91	109,496.17	70,106.83	60.07
TOTAL EXPENDITURES	178,952.50	16,676.25	179,603.00	14,501.25	14,501.25	,	60.97
REVENUES OVER/ (UNDER) EXPENDITURES	0.00	67,974.53	0.00	2,296.66	94,994.92		and the second s
226-GO BOND SERIES 2021							
TOTAL REVENUE	247,859.00	118,495.56	235,361.00	15,540.66	125,737.76	100 000 01	
TOTAL EXPENDITURES	232,460.00	11,530.00	235,361.00	9,880.00	10,480.00	109,623.24	53.42
REVENUES OVER/(UNDER) EXPENDITURES	15,399.00	106,965.56	0.00	5,660.66	115,257.76	<u>224,881.00</u> (115,257.76)	4.45
228-GO BOND SERIES 2023							
TOTAL REVENUE	0.00	0.00	274,528.00	173.15	701.69	273,826.31	
TOTAL EXPENDITURES	0.00	0.00	274,528.00	71,913.34	71,913.34	and the second sec	0.26
REVENUES OVER/ (UNDER) EXPENDITURES	0.00	0.00	0.00 (71,740.19)	Contraction of the local division of the loc	202,614.66 71,211.65	26.20
316-G0 2021 CP							
TOTAL REVENUE	9,711.00	7,018.15	0.00	0.00	0.00		100.00
TOTAL EXPENDITURES	1,156,444.00	519,836.52	475,057.00	13,898.50	13,898.50	0.00	0.00
REVENUES OVER/ (UNDER) EXPENDITURES	(1,146,733.00(512,818.37)		13,898.50)		461,158.50 461,158.50)	2.93
317-GO CP 2023							
TOTAL REVENUE	4,598,318.00	0.00	6,418,088.00	779.92	472 603 49	5,945,484.52	7.04
TOTAL EXPENDITURES	2,073,188.00	39,873.66	6,418,088.00	250,951.97	3,035,942.38	3,382,145.62	7.36
REVENUES OVER/ (UNDER) EXPENDITURES	2,525,130.00(39,873.66)	0.00 ((2,563,338.90)		47.30
318-ARPA 2021							
TOTAL REVENUE	240,956.00	243,827.96	0.00	418.38	2,346.89(2,346.89)	
TOTAL EXPENDITURES	481,912.00	0.00	481,912.00	0.00	125,798.50	356,113.50	0.00
REVENUES OVER/ (UNDER) EXPENDITURES	(240,956.00)	243,827.96 (418.38		358,460.39)	26.10
319-INDUSTRIAL FEEDER PROJECT							
TOTAL EXPENDITURES	700,000.00	249,058.90	0.00	0.00	0.00	0.00	
REVENUES OVER/ (UNDER) EXPENDITURES	(700,000.00(249,058.90)	0.00	0.00	0.00	0.00	0.00
500-CEMETERY TRUST FUND							
TOTAL REVENUE	0.00	1,111.00	0.00	0.00	750.00(750.00)	0.00
REVENUES OVER/(UNDER) EXPENDITURES	0.00	1,111.00	0.00	0.00	750.00(750.00)	0.00
600-WATER OPERATING							
TOTAL REVENUE	854,902.00	438,020.56	661,800.00	58,457.67	310,409.40	351,390.60	46.90
TOTAL EXPENDITURES	854,902.00	417,681.02	661,799.95	29,584.58	185,616.72	476,183.23	28.05
REVENUES OVER/(UNDER) EXPENDITURES	0.00	20,339.54	0.05	28,873.09	124,792.68 (124,792.63)	

12-14-2023 02:58 PM

CITY OF TIPTON REVENUE AND EXPENDITURES REPORT (UNAUDITED) AS OF: NOVEMBER 30TH, 2023

PAGE: 4

% OF YEAR COMPLETED: 41.67

	PRIOR YEAR BUDGET	PRIOR YEAR Y-T-D	CURRENT BUDGET	CURRENT PERIOD	CURRENT YTD ACTUAL	BUDGET BALANCE	% OF BUDGET
610-WASTEWATER/AKA SEWER REVE							
TOTAL REVENUE	826,522.00	351,165.64	803,965.00	72,624.52	366,442.62	437,522.38	45.58
TOTAL EXPENDITURES	821,438.00	363,126.45	877,760.78	60,982.43	342,385.88	535,374.90	39.01
REVENUES OVER/ (UNDER) EXPENDITURES	5,084.00(11,960.81)(73,795.78)	11,642.09	24,056.74(97,852.52)	32.60-
630-ELECTRIC OPERATING			4 0.00 027 50	399,784.83	2,279,631.50	2,689,396.09	45.88
TOTAL REVENUE	5,088,479.40	2,572,985.43	4,969,027.59	526,942.32			42.75
TOTAL EXPENDITURES REVENUES OVER/ (UNDER) EXPENDITURES	<u>5,088,478.87</u> 0.53(2,765,336.98 192,351.55)	5,083,753.90	127, 157.49)	106,191.78(220,918.09)	92.56-
REVENUES OVER (UNDER) EXTENSIONES							
631-ELECTRIC DEVELOPMENT TOTAL REVENUE	0.00	58.58	0.00	10.78	55.96(55.96)	0.00
REVENUES OVER/ (UNDER) EXPENDITURES	0.00	58.58	0.00	10.78	55.96(55.96)	0.00
632-ELECTRIC RENEWAL/REPLACEM				100.57	2 442 147	2,443.14)	0.00
TOTAL REVENUE	0.00	2,557.31	0.00	470.57	2,443.14(2,443.14)	0.00
REVENUES OVER/(UNDER) EXPENDITURES	0.00	2,557.31	0.00	470.57	2,443.14(2,445.14)	0.00
633-ELECTRIC RESERVE	0.00	1,973.76	0.00	1,654.12	3,404.16(3,404.16)	0.00
TOTAL REVENUE	0.00	1,973.76	0.00	1,654.12	3,404.16(3,404.16)	0.00
REVENUES OVER/(UNDER) EXPENDITURES	0.00	1,973.70	0.00	1,0000	n.		
634-ELECTRIC BOND/INT RESERVE	0.00	1,088.14	0.00	138.13	4,317.36(4,317.36)	0.00
TOTAL REVENUE REVENUES OVER/(UNDER) EXPENDITURES	0.00	1,088.14	0.00	138.13	4,317.36(4,317.36)	0.00
640-GAS OPERATING			1 000 017 00	40,032.11	243.045.91	1,686,771.09	12.59
TOTAL REVENUE	1,816,035.00	266,893.65	1,929,817.00 1,929,816.58	71,331.92	319,538.10	1,610,278.48	16.56
TOTAL EXPENDITURES REVENUES OVER/(UNDER) EXPENDITURES	1,816,035.00 0.00(<u>411,603.45</u> 144,709.80)	0.42 (31,299.81)		76,492.61	2,426.19
641-GAS D.E.I.							
TOTAL REVENUE	0.00	52.63	0.00	172.74	200.64(0.00
REVENUES OVER/ (UNDER) EXPENDITURES	0.00	52,63	0.00	172.74	200.64(200.64)	0.00
642-GAS RESERVE							
660-AIRPORT OPERATING	452,695.00	147,491.12	53,821.01	5,765.89	31,024.43	22,796.58	57.64
TOTAL REVENUE	452,695.00	39,058.97	53,821.22	1,384.46	19,125.54	34,695.68	35.54
TOTAL EXPENDITURES	(56,601.80)	108,432.15	the second se	4,381.43	11,898.89(11,899.10)	6,138.10
REVENUES OVER/(UNDER) EXPENDITURES	(30,001.00)	100/102.10					

12-14-2023 02:58 PM

CITY OF TIPTON REVENUE AND EXPENDITURES REPORT (UNAUDITED) AS OF: NOVEMBER 30TH, 2023

PAGE: 5

% OF YEAR COMPLETED: 41.67

	PRIOR YEAR	PRIOR YEAR	CURRENT	CURRENT	CURRENT	BUDGET	₿ OE
	BUDGET	Y-T-D	BUDGET	PERIOD	YTD ACTUAL	BALANCE	BUDGE
670-GARBAGE COLLECTION							
TOTAL REVENUE	607,508.0	259,830.51	611,000.00	50,966.47	269,604.01	341,395.99	44.1
TOTAL EXPENDITURES	607,508.3	And Antonios (* Concerning of Antonio	4000 C 1 0 0 0 4 4 6 1 4 1 0 0 0 0 0 4 4 5 0 1 0 0 0 0 1 4 5 0 1 1 0 0 0 0 1 1 1 1 1 1 1 1 1 1 1 1		263,838.56	and the second	44.1
REVENUES OVER/(UNDER) EXPENDITURES	(0.3:				5,765.45		
740-STORM WATER							
TOTAL REVENUE	106,118.00	44,313.41	103,000.00	8,915.50	45,488.28	57,511.72	44.1
TOTAL EXPENDITURES	106,118.00	13,996.73	169,000.17	2,382.47	15,283.04		9.0
REVENUES OVER/(UNDER) EXPENDITURES	0.00	30,316.68			30,205.24		
810-CENTRAL GARAGE							
TOTAL REVENUE	457,635.98	192,756.73	433,068.61	39,922.91	187,258.97	245,809.64	43.2
TOTAL EXPENDITURES	458,445.98	214,253.68	428,068.25	32,338.32	105,975.23	322,093.02	24.7
REVENUES OVER/(UNDER) EXPENDITURES	(810.00	(21,496.95	5,000.36	7,584.59	81,283.74	(76,283.38)	
820-PSF HEALTH INSURANCE							
TOTAL REVENUE	115,012.00	48,463.66	91,500.00	2,579.91	42,038.81	49,461.19	45.9
TOTAL EXPENDITURES	115,012.00		91,500.00	8,465.71	45,410.89	46,089.11	49.6
REVENUES OVER/(UNDER) EXPENDITURES	0.00	3,226.74	0.00	(5,885.80)	(3,372.08) 3,372.08	0.0
B35-ADMINISTRATIVE SERVICES							
TOTAL REVENUE	377,851.16		416,385.93	48,151.25	277,061.58	139,324.35	66.5
TOTAL EXPENDITURES	377,851.16		416,385.93	28,727.02	205,358.63	211,027.30	49.3
REVENUES OVER/(UNDER) EXPENDITURES	0.00	(15,740.27)	0.00	19,424.23	71,702.95	(71,702.95)	0.0
360-PAYROLL ACCOUNT							
050-ELECTRIC METER DEPOSITS							
TOTAL REVENUE	12,000.00	4,991.46	11,000.00	942.94	4,803.96	6,196.04	43.6
TOTAL EXPENDITURES	12,000.00	3,795.00	11,000.00	2,855.00	5,520.00	5,480.00	50.1
REVENUES OVER/(UNDER) EXPENDITURES	0.00	1,196.46	0.00	(1,912.06)	(716.04	716.04	0.0
51-WATER METER DEPOSITS							
TOTAL REVENUE	5,000.00	1,516.15	4,000.00	448.62	2,453.27	1,546.73	61.3
TOTAL EXPENDITURES	5,000.00	1,785.00	4,000.00	1,200.00	2,480.00	1,520.00	62.0
REVENUES OVER/(UNDER) EXPENDITURES	0.00	268.85)	0.00	(751.38)	26.73	26.73	0.0
52-GAS METER DEPOSITS		10 (1272)) WEAR					
TOTAL REVENUE	7,000.00	4,362.54	7,000.00	903.33	3,786.82	3,213.18	54.1
TOTAL EXPENDITURES REVENUES OVER/(UNDER) EXPENDITURES	7,000.00	3,260.00	7,000.00	<u>520.00</u> 383.33	2,475.00	4,525.00	
					2		
RAND TOTAL REVENUES	22,673,116.14	8,018,408.99	23,627,707.93	1,285,351.06	7,857,580.07	15,770,127.86	33.2
RAND TOTAL EXPENDITURES	22,915,898.27	8,104,224.30	25,182,145.17	1,554,174.63	9,022,117.55	(16,160,027.62)	35.83
REVENUES OVER/ (UNDER) EXPENDITURES	(242,782.13(85,815,31)	(1,554,437.24)	268 823 571 (1,164,537.48	389,899.76)	74.92

*** END OF REPORT ***

Amy Lenz

From:	noreply@salesforce.com on behalf of IOWA ABD Licensing Support <licensingnotification@iowaabd.com></licensingnotification@iowaabd.com>
Sent:	Tuesday, December 5, 2023 7:23 AM
То:	Amy Lenz
Cc:	licensingnotification@iowaabd.com
Subject:	Application App-189930 Ready for Review

Hello,

Application Number App-189930 has been set to "Submitted to Local Authority" status and is currently ready for your review.

Corp Name: THE RICKERY LLC

DBA: The Rickery

License Number: LC0047846

Application Number: App-189930

Tentative Effective Date: 12/21/2023

License Type: Class C Retail Alcohol License (LC)

Application Type: Renewal

Amendment Type:

Thank you.

Meeting was called to order by Amanda at 6:28

Members present - Amanda F., Laura W., Jillian P., Maggie H., Dale J., Denise S.

Approval of Agenda - Jill moved to accept; Laura 2nd; motion passed.

Approval of last meeting minutes - Jill moved to accept, Dale 2nd; motion passed.

Director's Report - OMC Computer Inventory List was updated to know about computers and have data on them.

-Denise commented on the conference she went to ILAC. A lot about mental health and the workplace.

CCLA lost the director at West Branch. Dec. 5th presenting to the Board of Supervisors. -10/15 Library is going to be using its services to help the courthouse out by allowing them to use our facilities because they are working on the Elevator in the courthouse. No trial is set at this point.

-2 Programs scheduled at St. Mary's Hall \$35/day. The Extension Office has the Library booked Dec. 22nd which is when the Courthouse will be here. Extension may have to move.

-Partnering with others in the community. eRate and internet: speed and rate and cost. May get better internet for cheaper price.

-Compensation study is going on.

-TIP 29 present on Nov. 4. Went well. More activities planned for TIP.

Education-Effective Board Meeting - Chapter 12 -reviewed and discussed.

Financial Report - Reviewed and discussed. Dale moved to accept; Jill 2nd; motion passed.

Financial Committee - Met. Went through the budget. Dale moved to approve the Budget, Laura 2nd; Motion passed. Budget approved.

Personnel Committee-None.

Maintenance committee None.

Friends of the Library -- Sale scheduled for November 16th, 17th and 18th.

Old Business - Christmas lights, 3-year contract with David Bisbee. Stipulated we get approval on what goes up, needs to be a full contract. Per pending contract approval with Main Street Contracting we will go with him. The pending contract - Jill moved to accept; Laura 2nd; motion passed

New Business - CIP planning: Boiler, Roof, and sidewalk. Study Room complete. Approval of CIP planning Laura Motion, Jill 2nd; motion passed.

-Small business Saturday: Letter writing 2:30-4:30. Will put up the tree. Ornaments. Laura, Jill, Holly and Maggie will work.

-Review by-laws: Laura motion; Dale 2nd; motion passed.

-Hinson Consulting: conversation needs to be had with board members.

Next Meeting - December 11th, 2023 at 6:30

Motion to adjourn by Jill; Laura 2nd; motion approved.

Meeting adjourned at 7:44.

DIRECTOR'S REPORT

November 2023





Prepared by Denise Smith, Library Director To Library Board, Mayor, Council Members and City Manager

Statistics

Mission Statement

The Tipton Public Library will provide all the people of its community, a welcoming place where access to a balanced collection, technology, programming and other resources will serve their educational, cultural and recreational needs.

Library Staff Denise Smith

Denise Smith Director Tanya Demmel Library Assistant James Stratton Library Assistant John Barnum Custodian

Library Board

Amanda Fonteyne: President Maggie Helmold: V. President Holly Kerns: Secretary Jillian Paustian Dale Jedlicka Laura Woods Jacob McFadon

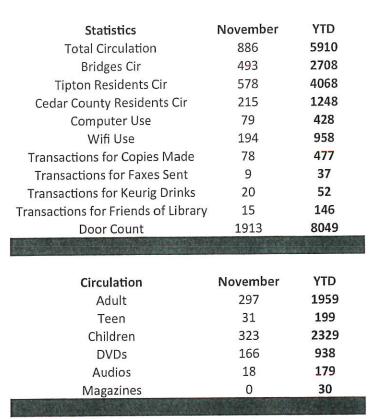
Tipton Public Library

206 Cedar Street Tipton, IA 52772

Ph: 563-886-6266 Fax: 563-886-6257

Website: www.tipton.lib.ia.us

Email: staff@tipton.lib.ia.us



Meeting Rooms	November	YTD
Non- Profits	27	115
Paid Rentals	0	0



Revenues/Expenses/Trust

Revenues	November	YTD	
Grants	\$0.00	\$0.00	
Rural Funding	\$0.00	\$12,198.47	
Fines and Fees	\$0.00	\$0.00	
Donations	\$39.69	\$1,367.90	
Enrich Iowa	\$495.97	\$2,419.44	
Reimbursements	\$3.00	\$10.00	
Refunds	\$0.00	\$0.00	
Miscellaneous	\$102.45	\$1,126.60	
Utility Rem.	\$450.12	\$1,800.44	
Total Revenues	\$1,091.23	\$18,922.85	
Expenses	November	YTD	
Staff	\$8,790.15	\$37,149.36	
Staff Benefits	\$1,369.85	\$6,049.16	
Materials	\$1,638.63	\$11,590.65	
B. Maintenance	\$0.00	\$0.00	
G. Maintenance	\$150.00	\$270.11	
Technology	\$0.00	\$5,266.50	
Programming	\$357.69	\$1,871.33	
Miscellaneous	\$115.01	\$5,833.90	
Software	\$1,546.00	\$1,546.00	
CIP	\$0.00	\$8,157.16	
Total Expenses	\$16,507.01	\$86,340.71	
TF deposits	November	YTD	2022/2023 YEB
	\$22.80	\$238.92	\$16,489.85

2023/2024 YTD Balance \$16,728.77

Did you know?

On any given day, a TPL Librarian is:

- a technology expert
- an information detective
- a marketing professional
- a literacy expert
- a technology trainer
- a graphic designer
- a reader's advisor
- a storyteller
- a teacher
- a book/movie reviewer and buyer
- a manager
- a role model
- a therapist
- a friend

AGENDA ITEM

AGENDA INFORMATION TIPTON CITY COUNCIL COMMUNICATION

DATE:	12/18/2023
AGENDA ITEM:	DRIP Program Request
ACTION:	Motion to approve, deny or table.
SYNOPSIS:	
Downtown Revitaliz	ation Incentive Program (DRIP) request to begin project.
Applicant: Vinny Ph Building location: 10	am DBA: Kute Nails & Spa 6 E. <i>S</i> ⁴ Street
objections via emai	ponded via email (but couldn't legally vote). However, there weren't any l to proceed with granting approval with this project. The Commission is uncil to make final decision regarding this application.
Total amount of proje	ect: \$15,280.00 for a Commercial Grant.
Amount suggested to project is completed.	approve by the Commission: \$7,500.00 to begin project and reimbursement after
· Dem	acing second story windows 10 and dispose existing windows h exterior stucco material and caulking of new windows
·Elect	ric work of any kind
	ting of any kind
	ing/flashing of any kind
	ior building work outside the above-mentioned items

BUDGET ITEM: 160-5-599-2-64996

RESPONSIBLE DEPARTMENT: Economic Development – Linda Beck


MAYOR/COUNCIL ACTION: Approve, Deny or Table

ATTACHMENTS: Before Pictures

DATE PREPARED: 12/11/2023

Vinny Pham DBS Cute Nails & Spa 105 E 5th Street Before Pictures





AGENDA ITEM

AGENDA INFORMATION TIPTON CITY COUNCIL COMMUNICATION

DATE:	12/18/2023	
AGENDA ITEM:	TIP Program Request	
	Motion to approve, deny or table.	

SYNOPSIS:

Tipton Incentive Program (TIP) request to begin project.

Applicant: Don Roth DBA Rosh Properties, LLC Site location: 103 Lemon Street

Commission corresponded via email (but couldn't legally vote). However, there weren't any objections via email to proceed with granting approval with this project. The Commission is asking the City Council to make final decision regarding this application.

Total amount of concrete cost: \$121,303.00 for a Commercial Grant. Total housing project cost: \$1.2 million.

Amount suggested to approve by the Commission: \$7,500.00 to begin project and reimbursement after project is completed.

Project Summary for concrete:

- 6" PCC paving 22' wide
- 4" PCC sidewalk 5' wide
- 5" PCC Driveways
- 6" Virgin modified subbase

BUDGET ITEM: ½ 630-5-820-2-64994 and ½ 640-5-825-2-64994

RESPONSIBLE DEPARTMENT: Economic Development – Linda Beck

MAYOR/COUNCIL ACTION: Approve, Deny or Table


ATTACHMENTS: Before Pictures

DATE PREPARED: 12/11/2023

Rosh Properties, LLC

Don Roth 103 Lemon Street – Before pictures





AGENDA ITEM

AGENDA INFORMATION TIPTON CITY COUNCIL COMMUNICATION

DATE:	12/18/2023
AGENDA ITEM:	TRIP Program Request
ACTION:	Motion to approve, deny or table.

SYNOPSIS:

Tipton Revitalization Incentive Program (TRIP) request to begin project.

Applicant: Michel Foulks DBA: Michel's Tree Service & Storage Building: 319 W 6th Street

Commission corresponded via email (but couldn't legally vote). However, there weren't any objections via email to proceed with granting approval with this project. The Commission is asking the City Council to make final decision regarding this application.

Total amount of project: \$22,875.00 for a Commercial Grant

Amount suggested to approve by the Commission: \$7,500.00 to begin project and reimbursement after project is completed.

Project Summary:

- Remove steel from north, east & west sides of building.
- Install new classic rib steel siding and all trim needed.
- Wrap garage door frames with white metal.
- Install two new walk doors.
- Remove 8 windows and install new white vinyl double windows.
- Insulate around windows and doors and seal.

BUDGET ITEM: 160-5-599-2-64995

RESPONSIBLE DEPARTMENT: Economic Development – Linda Beck


MAYOR/COUNCIL ACTION: Approve, deny or table.

ATTACHMENTS: Pictures

PREPARED BY: Linda Beck DATE PREPARED: 12/13/2023

Michel Foulks DBA – Michel's Tree Service & Storage 319 W 6th Street

Before Pictures



AGENDA ITEM

AGENDA INFORMATION TIPTON CITY COUNCIL COMMUNICATION

DATE:12/18/2023AGENDA ITEM:DRTP Program RequestACTION:Motion to approve, deny or table.

SYNOPSIS:

Downtown Revitalization Incentive Program (DRIP) request to begin project.

Applicant: Robert Bird Building location: 509-511 Cedar Street (Old City Hall Building)

Commission corresponded via email (but couldn't legally vote). However, there weren't any objections via email to proceed with granting approval with this project. The Commission is asking the City Council to make final decision regarding this application.

Total amount of project: \$21,830.00 for a Commercial Grant.

Amount suggested to approve by the Commission: \$7,500 to begin project and reimbursement after project is completed.

Project Summary:

- Replace windows on second and third story including three windows on the south side of third floor.
- Trim, prime, and paint
- Caulk

BUDGET ITEM: 160-5-599-2-64996


RESPONSIBLE DEPARTMENT: Economic Development – Linda Beck

MAYOR/COUNCIL ACTION: Approve, Deny or Table

ATTACHMENTS: Pictures

DATE PREPARED: 12/15/2023

Bob Bird Before Pictures of windows



12-15-2023 09:09 AM

CLAIMS REGISTER

PAGE: 1

DEPARTMENT	FUND	VENDOR NAME	DESCRIPTION	AMOUN
POLICE DEPARTMENT	GENERAL GOVERNME	NT I.R.S.	FICA WITHOLDING	1,206.93
			MEDICARE WITHOLDING	202.5
			MEDICARE WITHOLDING	6.3
			MEDICARE WITHOLDING	
			MEDICARE WITHOLDING	24.7
			MEDICARE WITHOLDING	18.8
		AUREON COMMUNICATIONS		29.7
		AT&T MOBILITY	PHONE, INTERNET, CIRCUIT	37.5
		COMMUNITY INSURANCE SERVICES	WIRELESS	121.9
		EMC INSURANCE COMPANIES	RADIOS AND PAGERS	260.8
		MISC. VENDOR MATT JENNINGS	CLAIM # AA20-Z01714203	1,000.00
		I.S.C.I.A	MATT JENNINGS: TRAVEL TRAIN	21.20
			I.S.C.I.A:CONFERENCE BRAD	175.00
		CHUCK ADOLPH IPERS	CHUCK ADOLPH: TOBACCO BUYS	100.00
		IFERS	IPERS REGULAR EMPLOYEES	3.63
			IPERS WITHHOLDING EMT	67.06
				1,808.09
		PRINCIPAL	GTL_VTL INSURANCE	32.51
		VERIZON	Cell, Data service	121.44
		UNUM LIFE INSURANCE COMPANY OF AMERICA	LONG TERM DISABILITY PAYRO	99.01
		CITY OF TIPTON FUNDS	PSF payment	1,457.74
			Repay Admin Services	2,582.69
		CITY PETTY CASH	CITY PETTY CASH	9.60
		CITY UTILITIES	City Hall	5.44
		BLUE CROSS/BLUE SHIELD	BCBS HEALTH INS PY CITY	5,113.64
			TOTAL:	14,506.54
IRE DEPARTMENT	GENERAL GOVERNMEN	F AAA MECHANICAL INC	ANNUAL HVAC MAINTENANCE	820.00
		I.R.S.	FICA WITHOLDING	56.45
			MEDICARE WITHOLDING	13.23
		AUREON COMMUNICATIONS	PHONE, INTERNET, CIRCUIT	37.57
		COMMUNITY INSURANCE SERVICES	RADIOS AND PAGERS	795.17
		JOHN DEERE FINANCIAL	OPERATING SUPPLIES	43.01
		D & R PEST CONTROL	D & R PEST CONTROL	40.00
		IPERS	IPERS WITHHOLDING, FIRE	58.40
			IPERS REGULAR EMPLOYEES	9.44
		LECTRONICS INC	ALARM SERVICE	
		SPAHN & ROSE LUMBER CO	TOOLS, BLDG MAINT & OPER S	30.00
		THOMAS HEATING & AIR	6 FURNACE FILTERS	0.000
		ZOLL MEDICAL CORPORATION	12 DEFIB PADS	144.00
		CITY OF TIPTON FUNDS	Repay Admin Services	435.00
		CITY UTILITIES	CITY UTILITIES	485.28
			CITY UTILITIES	518.55
			TOTAL:	<u> </u>
IBULANCE	GENERAL GOVERNMENT	TDC		
	GENERAL GOVERNMENT	1.R.S.	FICA WITHOLDING	747.97
			MEDICARE WITHOLDING	65.68
			MEDICARE WITHOLDING	82.58
			MEDICARE WITHOLDING	2.29
			MEDICARE WITHOLDING	3.52
			MEDICARE WITHOLDING	20.85
		AUREON COMMUNICATIONS	PHONE, INTERNET, CIRCUIT	37.57
		AT&T MOBILITY	WIRELESS	247.42
		BOUND TREE MEDICAL LLC	MEDICAL SUPPLIES	713.01
			MEDICAL SUPPLIES	396.00
			MEDICAL SUPPLIES	42.34
		CRESCENT ELECTRIC SUPPLY CO	BLDG MAINT SUPPLIES	

DEPARTMENT	UND	VENDOR NAME	DESCRIPTION	AMOUNT
			BLDG MAINT SUPPLIES	77.00
			BLDG MAINT SUPPLIES	25.14
		CUSTOM BUILDERS INC	ROOF AND BUILDING REPAIRS	18,491.00
		COSTOM BUILDERS INC	ROOF REPLACEMENT	7,260.00
		DANTIN ROODS	MISC SUPPLIES	38.38
		FAMILY FOODS	THERESA FOULKS:TRAVEL TRAI	621.67
		MISC. VENDOR THERESA FOULKS PWW ADVISORY GROUP	PWW ADVISORY GROUP:TRAININ	125.00
			D & R PEST CONTROL	35.00
		D & R PEST CONTROL	OCT STATE SHARE PAYMENT	1,262.01
		IOWA GEMT PAYMENT PROGRAM	IPERS WITHHOLDING EMT	1,143.22
		IPERS		200.00
		JOHNSON COUNTY AMBULANCE SERVICE	ALS SERVICE ' SUBSCRIPTION	889.54
		PEDIATRIC EMERGENCY STANDARDS INC		79.79
		LINDE GAS & EQUIPMENT INC	OXYGEN	13.93
		PRINCIPAL	GTL_VTL INSURANCE	362.10
		TIPTON PHARMACY	PHARMACEUTICALS	
		UNUM LIFE INSURANCE COMPANY OF AMERICA	LONG TERM DISABILITY PAYRO	28.17
		CITY OF TIPTON FUNDS	PSF payment	830.94
			Repay Admin Services	1,745.81
			TRANSFERS	1,425.00
		CITY UTILITIES	CITY UTILITIES	244.10
			CITY UTILITIES	34.11
		BLUE CROSS/BLUE SHIELD	BCBS HEALTH INS PY CITY	1,176.71
			TOTAL:	38,493.00
STREET DEPARTMENT G	ENERAL GOVERNMENT	T.R.S.	FICA WITHOLDING	196.81
SIREEI DEPARIMENT G	ENERGE GOVERNMENT	1	MEDICARE WITHOLDING	33.80
			MEDICARE WITHOLDING	0.58
			MEDICARE WITHOLDING	2.70
			MEDICARE WITHOLDING	8.73
			MEDICARE WITHOLDING	0.23
		OT NUMA C	UNIFORMS	56.68
		CINTAS	UNIFORMS	56.68
		TOTAL DEEDE ETNANCIAL	OPERATING SUPPLIES	117.62
		JOHN DEERE FINANCIAL	IPERS REGULAR EMPLOYEES	312.41
		IPERS	GTL VTL INSURANCE	6.93
		PRINCIPAL	JOB, MINUTES, POOL, NAMEPLATE	289.90
		TIPTON CONSERVATIVE	LONG TERM DISABILITY PAYRO	17.27
		UNUM LIFE INSURANCE COMPANY OF AMERICA	Central Stores services pa	
		CITY OF TIPTON FUNDS		479.19
			PSF payment	10,535.50
			TRANSFERS	10,555.50
		CITY UTILITIES	CITY UTILITIES	1,392.11
		BLUE CROSS/BLUE SHIELD	BCBS HEALTH INS PY CITY TOTAL:	16,077.61
SIDEWALKS G	ENERAL GOVERNMENT	CITY OF TIPTON FUNDS	Central Stores services pa	
			TOTAL:	42.50
IREES G	ENERAL GOVERNMENT	CEDAR COUNTY REPAIR INC	OPERATING SUPPLIES	69.50
		TIPTON GREENHOUSE & FLORIST	SHIPPING FOR TREES	1,019.00
		CITY OF TIPTON FUNDS	Central Stores services pa	150.02
n			TOTAL:	1,238.52
				11 41
CEMETERY G	ENERAL GOVERNMENT	EASTERN IOWA LIGHT & POWER	UTILITIES	11.45
			UTILITIES	22.90
		GRASSHOPPER LAWN CARE DBA ALL STAR TUR		3,083.33
			TOTAL:	3,117.68

12-15-2023 09:09 AM

CLAIMS REGISTER

PAGE: 3

FUND	VENDOR NAME	DESCRIPTION	AMOUNT
ON CENEDAL COVERNMENT			
ON GENERAL GOVERNMEN	1 1.R.5.		154.93
			34.48
		MEDICARE WITHOLDING	0.26
		MEDICARE WITHOLDING	1.47
		MEDICARE WITHOLDING	0.03
	CINTAS	UNIFORMS	18.13
		UNIFORMS	18.13
	IPERS	IPERS REGULAR EMPLOYEES	242.49
	PRINCIPAL	GTL_VTL INSURANCE	2.95
	UNUM LIFE INSURANCE COMPANY OF AMERICA	LONG TERM DISABILITY PAYRO	14.35
	CITY OF TIPTON FUNDS	Central Stores services pa	1,125.29
		PSF payment	73.29
	BLUE CROSS/BLUE SHIELD	BCBS HEALTH INS PY CITY	888.65
		TOTAL:	2,574.45
GENERAL GOVERNMENT	'I.R.S.	FICA WITHOLDING	216.02
		MEDICARE WITHOLDING	24.49
		MEDICARE WITHOLDING	22.61
		MEDICARE WITHOLDING	0.70
		MEDICARE WITHOLDING	2.72
	AUCA CHICAGO LOCKBOX	BLDG MAINT SUPPLIES	409.34
	AUREON COMMUNICATIONS	PHONE, INTERNET, CIRCUIT	146.30
	BAKER & TAYLOR	BOOKS	146.36
	CHALLIS LAWN CARE	HOLIDAY LIGHTING	300.00
	GRASSHOPPER LAWN CARE DBA ALL STAR TUR	NOVEMBER	500.00
	IPERS	IPERS REGULAR EMPLOYEES	328.92
	OFFICE MACHINE CONSULTANTS INC		32.50
	PRINCIPAL		10.32
	SCHUMACHER ELEVATOR COMPANY		256.06
			524.00
			17.78
		TOTAL:	186.25
GENERAL GOVERNMENT	I.R.S.	FICA WITHOLDING	8.99
		MEDICARE WITHOLDING	2.10
	IPERS	IPERS REGULAR EMPLOYEES	13.95
	PRINCIPAL	GTL_VTL INSURANCE	0.13
	SPAHN & ROSE LUMBER CO	TOOLS, BLDG MAINT & OPER S	21.50
	VERIZON		13.81
	UNUM LIFE INSURANCE COMPANY OF AMERICA	LONG TERM DISABILITY PAYRO	0.83
	CITY OF TIPTON FUNDS	PSF payment	0.40
		Repay Admin Services	271.85
			211.00
	CITY UTILITIES		177 57
	CITY UTILITIES	CITY UTILITIES	177.57
		CITY UTILITIES CITY UTILITIES	96.97
	CITY UTILITIES BLUE CROSS/BLUE SHIELD	CITY UTILITIES CITY UTILITIES BCBS HEALTH INS PY CITY	96.97 44.86
		CITY UTILITIES CITY UTILITIES	96.97
	BLUE CROSS/BLUE SHIELD	CITY UTILITIES CITY UTILITIES BCBS HEALTH INS PY CITY	96.97 44.86
	BLUE CROSS/BLUE SHIELD	CITY UTILITIES CITY UTILITIES BCBS HEALTH INS PY CITY TOTAL:	96.97 44.86 652.96
	BLUE CROSS/BLUE SHIELD	CITY UTILITIES CITY UTILITIES BCBS HEALTH INS PY CITY TOTAL:	96.97 44.86 652.96 73.35 13.72
GENERAL GOVERNMENT	BLUE CROSS/BLUE SHIELD	CITY UTILITIES CITY UTILITIES BCBS HEALTH INS PY CITY TOTAL: FICA WITHOLDING MEDICARE WITHOLDING	96.97 44.86 652.96 73.35 13.72 3.43
GENERAL GOVERNMENT	BLUE CROSS/BLUE SHIELD I.R.S.	CITY UTILITIES CITY UTILITIES BCBS HEALTH INS PY CITY TOTAL: FICA WITHOLDING MEDICARE WITHOLDING MEDICARE WITHOLDING COPIER AGREEMENT	96.97 44.86 652.96 73.35 13.72 3.43 54.53
GENERAL GOVERNMENT	BLUE CROSS/BLUE SHIELD I.R.S. ACCESS SYSTEMS LEASING	CITY UTILITIES CITY UTILITIES BCBS HEALTH INS PY CITY TOTAL: FICA WITHOLDING MEDICARE WITHOLDING MEDICARE WITHOLDING COPIER AGREEMENT IPERS REGULAR EMPLOYEES	96.97 44.86 652.96 73.35 13.72 3.43 54.53 116.23
GENERAL GOVERNMENT	BLUE CROSS/BLUE SHIELD I.R.S. ACCESS SYSTEMS LEASING IPERS	CITY UTILITIES CITY UTILITIES BCBS HEALTH INS PY CITY TOTAL: FICA WITHOLDING MEDICARE WITHOLDING MEDICARE WITHOLDING COPIER AGREEMENT	96.97 44.86 652.96 73.35 13.72 3.43 54.53
	ON GENERAL GOVERNMEN	ON GENERAL GOVERNMENT I.R.S. CINTAS IPERS PRINCIPAL UNUM LIFE INSURANCE COMPANY OF AMERICA CITY OF TIFTON FUNDS BLUE CROSS/BLUE SHIELD GENERAL GOVERNMENT I.R.S. AUCA CHICAGO LOCKBOX AUREON COMMUNICATIONS BARER & TAYLOR CHALLIS LAWN CARE GRASSHOPPER LAWN CARE DBA ALL STAR TUR IPERS OFFICE MACHINE CONSULTANTS INC PRINCIPAL SCHUMACHER ELEVATOR COMPANY OF AMERICA WINDSTREAM GENERAL GOVERNMENT I.R.S. IPERS PRINCIPAL SCHUMACHER SLEVATOR COMPANY OF AMERICA UNUM LIFE INSURANCE COMPANY OF AMERICA	DN GENERAL GOVERNMENT I.R.S. FICA WITHOLDING MEDICARE WITHOLDING MEDICARE WITHOLDING MEDICARE WITHOLDING MEDICARE WITHOLDING MEDICARE WITHOLDING MEDICARE WITHOLDING MEDICARE WITHOLDING MEDICARE WITHOLDING UNITOWS IPERS PRINCIPAL UNUM LIFE INSURANCE COMPANY OF AMERICA CITY OF TIPTON FUNDS GENERAL GOVERNMENT I.R.S. GENERAL GOVERNMENT I.R.S. FICA WITHOLDING MEDICARE MITHOLDING MEDICARE MINISTREA GENERAL GOVERNMENT I.R.S. FICA WITHOLDING MEDICARE MINISTREA MEDICARE MINISTREA MEDICARE MINISTREA MEDICARE MINISTREA MEDICARE MINISTREA MEDICARE MINISTREA MEDICARE WITHOLDING MEDICARE WITHOLDING MEDICAR

12-15-2023 09:09 AM		CLAIMS REGISTER	PAGE:	4
DEPARTMENT	FUND	VENDOR NAME	DESCRIPTION	AMOUNT
				2.05
		CITY OF TIPTON FUNDS	PSF payment	3.95
			Repay Admin Services	145.61
		BLUE CROSS/BLUE SHIELD	BCBS HEALTH INS PY CITY	545.51 979.66
ADULT RECREATION	GENERAL GOVERNMENT	BRAD DOERRING	REF ADULT LEAGUE	50.00
			REF ADULT LEAGUE	50.00
		MISC. VENDOR CJ NELSON	CJ NELSON:REF ADULT LEAGUE	50.00
		KEITH LEHRMAN	REF ADULT LEAGUE	50.00
			TOTAL:	200.00
FAMILY AQUATIC CENTER	GENERAL GOVERNMENT	I.R.S.	FICA WITHOLDING	159.43
			MEDICARE WITHOLDING	33.85
		4	MEDICARE WITHOLDING	3.44
		ACCESS SYSTEMS LEASING	COPIER AGREEMENT	54.53
		AUREON COMMUNICATIONS	PHONE, INTERNET, CIRCUIT	151.84
		AT&T MOBILITY	WIRELESS	156.85
		CLARENCE LOWDEN SUN-NEWS & ADVERTISER	POOL SCHEDULE	180.90
		FAMILY FOODS	OPERATING SUPPLIES	34.58
		JOHN DEERE FINANCIAL	OPERATING SUPPLIES	33.23
		D & R PEST CONTROL	D & R PEST CONTROL	55.00
		STATE HYGIENIC LABORATORY	TESTING	14.50
		IOWA PRISON INDUSTRIES	12 FILTERS	164.94
		IPERS	IPERS REGULAR EMPLOYEES	251.70
		LECTRONICS INC	ALARM SERVICE	30.00
		PRINCIPAL	GTL_VTL INSURANCE	7.74
		TIPTON CONSERVATIVE	JOB, MINUTES, POOL, NAMEPLATE	264.60
		TIPTON ELECTRIC MOTORS	UPS CHARGES, EQUIP REPAIR	13.64
		VERIZON	Cell, Data service	13.81
		UNUM LIFE INSURANCE COMPANY OF AMERICA	LONG TERM DISABILITY PAYRO	15.01
		CITY OF TIPTON FUNDS	PSF payment	251.10
			Repay Admin Services	1,369.48
		CITY UTILITIES	CITY UTILITIES	3,043.27
		BLUE CROSS/BLUE SHIELD	BCBS HEALTH INS PY CITY	792.56
			TOTAL:	7,096.00
ECONOMIC DEVELOPMENT	GENERAL GOVERNMENT	I.R.S.	FICA WITHOLDING	135.30
			MEDICARE WITHOLDING	31.64
		JOHN DEERE FINANCIAL	SUPPLIES	217.93
		IPERS	IPERS REGULAR EMPLOYEES	219.27
		LECTRONICS INC	ALARM SERVICE	30.00
		PRINCIPAL	GTL_VTL INSURANCE	5.16
		SPINUTECH INC	EMAIL MARKETING	25.00
		VERIZON	Cell, Data service	41.42
		UNUM LIFE INSURANCE COMPANY OF AMERICA	LONG TERM DISABILITY PAYRO	13.09
		CITY OF TIPTON FUNDS	PSF payment	7.90
		CITY UTILITIES	CITY UTILITIES	122.76
		BLUE CROSS/BLUE SHIELD	BCBS HEALTH INS PY CITY	1,774.38
			TOTAL:	2,623.85
EXECUTIVE	GENERAL GOVERNMENT	I.R.S.	FICA WITHOLDING	23.25
200 T			MEDICARE WITHOLDING	5.44
		IPERS	IPERS ELECTED OFFICIALS	35.40
			TOTAL:	64.09

12-15-2023 09:09	AM
------------------	----

-

12-15-2023 09:09 AM		CLAIMS REGISTER	PAGE:	5
DEPARTMENT	FUND	VENDOR NAME	DESCRIPTION	AMOUN'
			MEDICARE WITHOLDING	4.1
			MEDICARE WITHOLDING	13.1
			MEDICARE WITHOLDING	0.0
			MEDICARE WITHOLDING	0.1
			MEDICARE WITHOLDING	0.9
			MEDICARE WITHOLDING	0.0
		AUREON COMMUNICATIONS	PHONE, INTERNET, CIRCUIT	38.73
		IPERS	IPERS REGULAR EMPLOYEES	120.9
		PRINCIPAL	GTL_VTL INSURANCE	0.6
		UNUM LIFE INSURANCE COMPANY OF AMERICA CITY OF TIPTON FUNDS	LONG TERM DISABILITY PAYRO	1.9
		CITE OF TIPION FONDS	PSF payment	75.68
		CITY UTILITIES	Repay Admin Services	497.85
		CIII OIILIIIES	City Hall	148.10
			City Hall	9.97
		BLUE CROSS/BLUE SHIELD	CITY UTILITIES	2,990.54
		BLOE CROSS/BLOE SHIELD	BCBS HEALTH INS PY CITY	165.37
			TOTAL:	4,146.82
ELECTIONS	GENERAL GOVERNMENT	CEDAR COUNTY AUDITOR	ELECTION 110723	954.87
			TOTAL:	954.87
BUILDING MAINTENANCE	GENERAL GOVERNMENT	'I.R.S.	FICA WITHOLDING	15 40
			MEDICARE WITHOLDING	15.42
		AUCA CHICAGO LOCKBOX	MATS	3.60
		CINTAS CORPORATION		180.15
		JOHN DEERE FINANCIAL	FIRST AID SUPPLIES	99.73
		MISC. VENDOR AMY LENZ	OPERATING SUPPLIES	39.98
		D & R PEST CONTROL	AMY LENZ:MISC SUPPLIES D & R PEST CONTROL	38.63
		IPERS	IPERS REGULAR EMPLOYEES	35.00
		LECTRONICS INC	ALARM SERVICE	23.47
			TOTAL:	
MBULANCE TRUST	GENERAL GOVERNMENT	CITY OF TIPTON FUNDS	TRANSFERS	1,425.00
			TOTAL:	1,425.00
RANSFER-COMM/LOCAL AC	GENERAL GOVERNMENT	CITY OF TIPTON FUNDS	TRANSFERS	1,666.67
			TOTAL:	1,666.67
				-/
RAFFIC SERVICE MAINT.	ROAD USE TAX FUND	I.R.S.	FICA WITHOLDING	4.37
			MEDICARE WITHOLDING	0.57
			MEDICARE WITHOLDING	0.04
			MEDICARE WITHOLDING	0.41
		IPERS	IPERS REGULAR EMPLOYEES	7.18
		PRINCIPAL	GTL_VTL INSURANCE	0.16
		UNUM LIFE INSURANCE COMPANY OF AMERICA	LONG TERM DISABILITY PAYRO	0.43
		CITY OF TIPTON FUNDS	Central Stores services pa	
			PSF payment	1.21
		CITY UTILITIES	CITY UTILITIES	36.82
		BLUE CROSS/BLUE SHIELD	BCBS HEALTH INS PY CITY	41.21
			TOTAL:	150.57
NOW AND ICE REMOVAL	ROAD USE TAX FUND	I.R.S.	FICA WITHOLDING	
		анан аланда алан та		58.73
			MEDICARE WITHOLDING	11.16
			MEDICARE WITHOLDING	0.19
			MEDICARE WITHOLDING	2.30
			MEDICARE WITHOLDING	0.

12-15-2023 09:09 AM

CLAIMS REGISTER

DEPARTMENT	FUND	VENDOR NAME	DESCRIPTION	AMOUNT
		IPERS	IPERS REGULAR EMPLOYEES	94.43
		PRINCIPAL	GTL_VTL INSURANCE	2.23
		UNUM LIFE INSURANCE COMPANY OF AMERICA	LONG TERM DISABILITY PAYRO	5.32
		CITY OF TIPTON FUNDS	Central Stores services pa	661.57
			PSF payment	162.23
		BLUE CROSS/BLUE SHIELD	BCBS HEALTH INS PY CITY	466.00
			TOTAL:	1,464.24
STREET CLEANING	ROAD USE TAX FUND	CITY OF TIPTON FUNDS	Central Stores services pa	121.25
			TOTAL:	121.25
TRANSFER/OTHER SOURCES	ROAD USE TAX FUND	CITY OF TIPTON FUNDS	TRANSFERS	2,666.67
			TOTAL:	2,666.67
TRANSFERS/OTHER SOURCE	TRUCT AND ACENCY F	CITY OF TIDTON FINDS	TRANSFERS	42,923.75
TRANSFERS/OTHER SOURCE	TRUST AND AGENCI F	CITE OF TIFTON FONDS	TOTAL:	42,923.75
	Frances ou Fund	CTTV OF TIDTON FINDS	TRANSFERS	2,829.58
TRANSFER	Emergency Fund	CITY OF TIPTON FUNDS	TOTAL:	2,829.58
TRANSFERS/OTHER SOURCE	LOCAL OPTION TAX	CITY OF TIPTON FUNDS	TRANSFERS	25,000.00
			TOTAL:	25,000.00
TRANSFERS/OTHER SOURCE	TIF SPECIAL REVENU	CITY OF TIPTON FUNDS	TRANSFERS	6,940.25
			TRANSFERS	9,245.00
			TOTAL:	16,185.25
REVOLVING LOAN PRGRM	ECONOMIC/INDUSTRIA	AAVANTIS LLC	DRIP REIMBURSEMENT	7,500.00
		MISC. VENDOR MARK POOLEY	MARK POOLEY:RLF PROGRAM	10,000.00
			TOTAL:	17,500.00
TRANSFERS/OTHER SOURCE	FIRE ENTERPRISE TR	CITY OF TIPTON FUNDS	TRANSFERS	7,178.08
INAUSTERO/OTHER BOOKES			TOTAL:	7,178.08
INDUSTRIAL FEEDER PJT	INDUSTRIAL FEEDER	SHERMCO INDUSTRIES INC	INDUSTRIAL FEEDER	1,260.00
			TOTAL:	1,260.00
WATER DISTRIBUTION	WATER OPERATING	I.R.S.	FICA WITHOLDING	296.83
			MEDICARE WITHOLDING	60.81
			MEDICARE WITHOLDING	0.31
			MEDICARE WITHOLDING	2.46
			MEDICARE WITHOLDING	4.82
			MEDICARE WITHOLDING	1.04
		AUREON COMMUNICATIONS	PHONE, INTERNET, CIRCUIT	37.57
		AT&T MOBILITY	WIRELESS	375.74
		CINTAS	UNIFORMS	15.95
			UNIFORMS	15.95
		JOHN DEERE FINANCIAL	OPERATING SUPPLIES	53.25
		HAWKINS INC	CHEMICALS	1,520.84
			TROTIC	
		STATE HYGIENIC LABORATORY	TESTING	43.50
		STATE HYGIENIC LABORATORY IPERS	IPERS REGULAR EMPLOYEES	471.38
		STATE HYGIENIC LABORATORY IPERS PRINCIPAL	IPERS REGULAR EMPLOYEES GTL_VTL INSURANCE	471.38 9.18
		STATE HYGIENIC LABORATORY IPERS PRINCIPAL VERIZON	IPERS REGULAR EMPLOYEES GTL_VTL INSURANCE Cell, Data service	471.38 9.18 106.15
		STATE HYGIENIC LABORATORY IPERS PRINCIPAL	IPERS REGULAR EMPLOYEES GTL_VTL INSURANCE	471.38 9.18

12-15-2023 09:09 AM		CLAIMS REGISTER	PAGE:	7
DEPARTMENT	FUND	VENDOR NAME	DESCRIPTION	AMOUNT
		CITY UTILITIES	City Hall	5.44
			CITY UTILITIES	689.06
			CITY UTILITIES	689.96
			CITY UTILITIES	1,088.12
		BLUE CROSS/BLUE SHIELD	BCBS HEALTH INS PY CITY	2,158.40
			TOTAL:	10,342.39
WATER BILL/COLLECT	WATER OPERATING	I.R.S.	FICA WITHOLDING	50.91
			MEDICARE WITHOLDING	11.84
			MEDICARE WITHOLDING	0.07
		MISC. VENDOR CINDY DOERMANN	CINDY DOERMANN:WINTER SHIR	12.88
		IPERS	IPERS REGULAR EMPLOYEES	84.54
		PRINCIPAL	GTL VTL INSURANCE	2.58
		UNUM LIFE INSURANCE COMPANY OF AMERICA	LONG TERM DISABILITY PAYRO	5.04
		CITY OF TIPTON FUNDS	PSF payment	14.16
			Repay Admin Services	131.33
		BLUE CROSS/BLUE SHIELD	BCBS HEALTH INS PY CITY	779.87
			TOTAL:	1,093.22
RANSFER/OTHER SOURCES	S WATER OPERATING	CITY OF TIPTON FUNDS	TRANSFERS	1 1 6 6 6 9
				4,166.67
			TRANSFERS	356.25
ASTEWATER/AKA SEWER	WASTEWATER/AKA SE	w 1.R.S.	FICA WITHOLDING	303.42
			MEDICARE WITHOLDING	61.69
			MEDICARE WITHOLDING	0.31
			MEDICARE WITHOLDING	3.17
			MEDICARE WITHOLDING	4.87
		NT 0.2 115115.05	MEDICARE WITHOLDING	0.91
		MISC. VENDOR CINDY DOERMANN	CINDY DOERMANN:WINTER SHIR	12.87
		FONDRIEST	FONDRIEST:METER WITH PROBE	2,090.19
		HYDROTEX	BLOWER OIL	484.82
		IPERS	IPERS REGULAR EMPLOYEES	484.05
		MIDWEST SAFETY COUNSELORS INC	CALIBRATION	75.00
		QC ANALYTICAL SERVICES LLC	WASTEWATER TESTING	1,617.00
		PRINCIPAL	GTL_VTL INSURANCE	9.18
		TIPTON ELECTRIC MOTORS	UPS CHARGES, EQUIP REPAIR	73.48
		UNUM LIFE INSURANCE COMPANY OF AMERICA	LONG TERM DISABILITY PAYRO	27.59
		WINDSTREAM	MONTHLY SERVICES	205.23
		CITY OF TIPTON FUNDS	PSF payment	723.92
			Repay Admin Services	975.36
		CITY UTILITIES	City Hall	5.44
			CITY UTILITIES	4,191.37
		BLUE CROSS/BLUE SHIELD	BCBS HEALTH INS PY CITY	2,461.95
			TOTAL:	13,811.82
GOON	WASTEWATER/AKA SEW	EASTERN IOWA LIGHT & POWER	UTILITIES	1,089.75
		TIPTON ELECTRIC MOTORS	UPS CHARGES, EQUIP REPAIR	252.69
			TOTAL:	1,342.44
ANSFER/OTHER SOURCES	WASTEWATER/AKA SEW	CITY OF TIPTON FUNDS	TRANSFERS	3 866 63
		nananananan akata nakatan perinteran antipatra tarih	TRANSFERS	3,866.67
			TOTAL:	35,290.67
			IUIAL:	

ELECTRIC DISTRIBUTION ELECTRIC OPERATING I.R.S.

FICA WITHOLDING 739.60 MEDICARE WITHOLDING 147.16

39,157.34

TOTAL:

CLAIMS REGISTER

PAGE: 8

DE PARTMENT FUND	VENDOR NAME	DESCRIPTION	AMOUNT
		VERTONER DIMUNICIPANO	2.35
		MEDICARE WITHOLDING MEDICARE WITHOLDING	2.82
		MEDICARE WITHOLDING MEDICARE WITHOLDING	8.33
		MEDICARE WITHOLDING	11.71
		MEDICARE WITHOLDING	0.58
		PHONE, INTERNET, CIRCUIT	37.57
	AUREON COMMUNICATIONS	WIRELESS	313.69
	AT&T MOBILITY	UNIFORMS, SHOP TOWELS, MAT	57.69
	CINTAS	UNIFORMS, SHOP TOWELS, MAT	65.24
		UNIFORMS, SHOP TOWELS, MAT	78.83
		UNIFORMS, SHOP TOWELS, MAT	65.23
		UNIFORMS, SHOP TOWELS, MAT	78.83
		UNIFORMS, SHOP TOWELS, MAT	65.23
		FIRST AID SUPPLIES	77.51
	CINTAS CORPORATION	RADIOS AND PAGERS	36.00-
	COMMUNITY INSURANCE SERVICES MISC. VENDOR COLTON CRUSE	COLTON CRUSE: BOOTS	203.29
		METER SUPPLIES	70.30
	FLETCHER-REINHARDT CO.	9 METERS	2,888.47
		TIRE REPAIR	31.00
	H & H AUTO	ELECTRIC ASSESSMENT	1,004.00
	IOWA UTILITIES BOARD	IPERS REGULAR EMPLOYEES	1,191.55
	IPERS	GTL VTL INSURANCE	21.15
	PRINCIPAL	MOVING METERS ALLEY PROJEC	2,795.87
	ROTH ELECTRIC TIPTON ELECTRIC MOTORS	UPS CHARGES, EQUIP REPAIR	14.28
2	VERIZON	Cell, Data service	32.17
	UNUM LIFE INSURANCE COMPANY OF AMERICA	LONG TERM DISABILITY PAYRO	53.15
	CITY OF TIPTON FUNDS	PSF payment	2,275.40
		Repay Admin Services	9,679.55
	CITY UTILITIES	City Hall	6.80
	CITI CITIFICATION	CITY UTILITIES	71.56
		CITY UTILITIES	199.65
		CITY UTILITIES	20.20
	BLUE CROSS/BLUE SHIELD	BCBS HEALTH INS PY CITY	5,055.30
		TOTAL:	27,330.06
	DIG ODEDAWING I R S	FICA WITHOLDING	32.19
LECTRIC POWER PLANT ELECT	RIC OPERATING I.R.S.	MEDICARE WITHOLDING	6.37
		MEDICARE WITHOLDING	0.14
		MEDICARE WITHOLDING	0.74
		MEDICARE WITHOLDING	0.28
	ELIJAH ENTERPRISES	NITROGEN	55.64
	JOHN DEERE FINANCIAL	OPERATING SUPPLIES	28.73
	D & R PEST CONTROL	D & R PEST CONTROL	37.45
		D & R PEST CONTROL	37.45
	IPERS	IPERS REGULAR EMPLOYEES	52.02
	PRINCIPAL	GTL VTL INSURANCE	0.91
	UNUM LIFE INSURANCE COMPANY OF AMERICA	LONG TERM DISABILITY PAYRO	2.68
	CITY OF TIPTON FUNDS	PSF payment	1.58
		Repay Admin Services	741.86
	CITY UTILITIES	CITY UTILITIES	332.98
	GIII OIIDIIIBO	CITY UTILITIES	1,370.03
		CITY UTILITIES	1,063.42
		CITY UTILITIES	32.00
	BLUE CROSS/BLUE SHIELD	BCBS HEALTH INS PY CITY	259.83

12-15-2023 09:09 AM		CLAIMS REGISTER	PAGE:	9
DEPARTMENT	FUND	VENDOR NAME	DESCRIPTION	AMOUNT
ELECTRIC BILL/COLLEC	T ELECTRIC OPERAT	ING I.R.S.	FICA WITHOLDING	110 41
			MEDICARE WITHOLDING	110.41
			MEDICARE WITHOLDING MEDICARE WITHOLDING	24.00
			MEDICARE WITHOLDING MEDICARE WITHOLDING	0.21
				1.11
		MISC. VENDOR CINDY DOERMANN	MEDICARE WITHOLDING	0.52
		IPERS	CINDY DOERMANN:WINTER SHIR	12.88
		PRINCIPAL	IPERS REGULAR EMPLOYEES	180.85
		UNUM LIFE INSURANCE COMPANY OF AMERICA	GTL_VTL INSURANCE	4.42
		CITY OF TIPTON FUNDS	LONG TERM DISABILITY PAYRO	9.55
			PSF payment	50.49
		CITY PETTY CASH	Repay Admin Services	301.12
			CITY PETTY CASH	5.07
		BLUE CROSS/BLUE SHIELD	BCBS HEALTH INS PY CITY	1,252.04
			TOTAL:	1,952.67
TRANSFER/OTHER SOURCE	S ELECTRIC OPERATI	NG CITY OF TIPTON FUNDS	TRANSFERS	25,946.67
			TRANSFERS	19,030.00
			TRANSFERS	7,325.14
			TOTAL:	52,301.81
GAS DISTRIBUTION	GAS OPERATING	I.R.S.	FICA WITHOLDING	397.69
			MEDICARE WITHOLDING	77.49
			MEDICARE WITHOLDING	1.26
			MEDICARE WITHOLDING	4.38
			MEDICARE WITHOLDING	9.56
			MEDICARE WITHOLDING	0.32
		AUREON COMMUNICATIONS	PHONE, INTERNET, CIRCUIT	37.57
		AT&T MOBILITY	WIRELESS	156.85
		CINTAS	UNIFORMS, SHOP TOWELS, MAT	43.19
			UNIFORMS, SHOP TOWELS, MAT	43.11
			UNIFORMS, SHOP TOWELS, MAT	43.11
		JOHN DEERE FINANCIAL	OPERATING SUPPLIES	91.87
		GRAINGER	OPERATING SUPPLIES	47.57
		IPERS	IPERS REGULAR EMPLOYEES	435.71
		PRINCIPAL	GTL_VTL INSURANCE	8.14
		UNUM LIFE INSURANCE COMPANY OF AMERICA	LONG TERM DISABILITY PAYRO	23.06
		CITY OF TIPTON FUNDS	PSF payment	419.94
			Repay Admin Services	4,981.52
		CITY UTILITIES	City Hall	6.80
			CITY UTILITIES	66.55
			CITY UTILITIES	28.09
		BLUE CROSS/BLUE SHIELD	BCBS HEALTH INS PY CITY	2,308.62
			TOTAL:	9,232.40
AS BILL/COLLECT	GAS OPERATING	I.R.S.	FICA WITHOLDING	66.97
			MEDICARE WITHOLDING	15.03
			MEDICARE WITHOLDING	0.07
			MEDICARE WITHOLDING	0.37
			MEDICARE WITHOLDING	0.19
		MISC. VENDOR CINDY DOERMANN	CINDY DOERMANN:WINTER SHIR	12.88
		IPERS	IPERS REGULAR EMPLOYEES	110.53
		PRINCIPAL	GTL VTL INSURANCE	3.04
		UNUM LIFE INSURANCE COMPANY OF AMERICA	LONG TERM DISABILITY PAYRO	6.38
		CITY OF TIPTON FUNDS	PSF payment	14.95
			Repay Admin Services	160.39

12-15-2023 09:09 AM		CLAIMS REGISTER	PAGE:	10
DEPARTMENT	FUND	VENDOR NAME	DESCRIPTION	AMOUNT
			BCBS HEALTH INS PY CITY	909.77
		BLUE CROSS/BLUE SHIELD	TOTAL:	1,305.64
GAS PEAK SHAVING PLANT	GAS OPERATING	CITY UTILITIES	CITY UTILITIES	73.86
GND FILME DIAVING FILME			TOTAL:	73.86
TRANSFER/OTHER SOURCES	GAS OPERATING	CITY OF TIPTON FUNDS	TRANSFERS	9,012.00
			TOTAL:	9,012.00
AIRPORT	AIRPORT OPERATING	I.R.S.	FICA WITHOLDING	14.54
			MEDICARE WITHOLDING	3.40
		AUREON COMMUNICATIONS	PHONE, INTERNET, CIRCUIT	37.57
		ELECTRICAL ENGINEERING & EQUIPMENT CO	WALL PACK EXTERIOR LIGHT	128.28
		JOHN DEERE FINANCIAL	OPERATING SUPPLIES	17.99
		IPERS	IPERS REGULAR EMPLOYEES	22.14
		CITY UTILITIES	CITY UTILITIES	90.66
			TOTAL:	314.58
TRANSFER/OTHER SOURCES	AIRPORT OPERATING	CITY OF TIPTON FUNDS	TRANSFERS	356.25
			TOTAL:	356.25
GARBAGE COLLECTION	GARBAGE COLLECTION	I.R.S.	FICA WITHOLDING	200.92
			MEDICARE WITHOLDING	38.3
			MEDICARE WITHOLDING	3.4
			MEDICARE WITHOLDING	4.80
			MEDICARE WITHOLDING	0.37
		CEDAR COUNTY SOLID WASTE	TRANSFER FEES	3,872.00
		CINTAS	UNIFORMS	20.84
			UNIFORMS	20.84
		JOHN DEERE FINANCIAL	OPERATING SUPPLIES	27.47
		MISC. VENDOR CINDY DOERMANN	CINDY DOERMANN:WINTER SHIR	12.87
		IPERS	IPERS REGULAR EMPLOYEES	323.49
		PRINCIPAL	GTL VTL INSURANCE	• 6.11
		UNUM LIFE INSURANCE COMPANY OF AMERICA	LONG TERM DISABILITY PAYRO	18.44
		CITY OF TIPTON FUNDS	Central Stores services pa	
		CITI OF TIFTON FONDS	PSF payment	529.34
				1,371.41
		·	City Hall	5.44
		CITY UTILITIES		1,874.41
		BLUE CROSS/BLUE SHIELD	BCBS HEALTH INS PY CITY	12,040.82
RECYCLING	GARBAGE COLLECTION	I.R.S.	FICA WITHOLDING	66.64
			MEDICARE WITHOLDING	8.02
			MEDICARE WITHOLDING	4.89
			MEDICARE WITHOLDING	2.6
		IPERS	IPERS REGULAR EMPLOYEES	
		PRINCIPAL	GTL_VTL INSURANCE	1.55
		REPUBLIC SERVICES OF IOWA	RECYCLING SORT FEES	
		UNUM LIFE INSURANCE COMPANY OF AMERICA	LONG TERM DISABILITY PAYRO	
			PSF payment	27.28
		CITY OF TIPTON FUNDS	CITY UTILITIES	33.3
		CITY UTILITIES	BCBS HEALTH INS PY CITY	636.40
		BLUE CROSS/BLUE SHIELD	TOTAL:	1,881.36
TRANSFER OUT/SINKING F	GARBAGE COLLECTION	CITY OF TIPTON FUNDS	TRANSFERS	3,466.67
TRANSFER OUT/SINKING F	GARDAGE COLLECTION	GIT OF TIETOM FORDS	TRANSFERS	400.00
			TUNIT DES	400.00

12-15-2023 09:09 AM

CLAIMS REGISTER

DEPARTMENT	FUND	VENDOR NAME	DESCRIPTION	AMOUNT
			TRANSFERS	1 762 50
			TOTAL:	1,763.58
			1011H.	5,050.25
STORM WATER	STORM WATER	I.R.S.	FICA WITHOLDING	23.34
			MEDICARE WITHOLDING	5.11
			MEDICARE WITHOLDING	0.14
			MEDICARE WITHOLDING	0.15
			MEDICARE WITHOLDING	0.05
		IPERS	IPERS REGULAR EMPLOYEES	37.18
		PRINCIPAL	GTL_VTL INSURANCE	0.93
		UNUM LIFE INSURANCE COMPANY OF AMERICA	LONG TERM DISABILITY PAYRO	2.03
		CITY OF TIPTON FUNDS	PSF payment	94.99
			Repay Admin Services	284.23
		BLUE CROSS/BLUE SHIELD	BCBS HEALTH INS PY CITY	182.35
			TOTAL:	630.50
OTHER SOURCES	STORM MATER			
OTHER SOURCES	STORM WATER	CITY OF TIPTON FUNDS	TRANSFERS	686.67
			TRANSFERS	100.08
			TOTAL:	786.75
INT SRVC-OTHER BUSINES	CENTRAL GARAGE	I.R.S.	FICA WITHOLDING	72.80
			MEDICARE WITHOLDING	9.58
		×	MEDICARE WITHOLDING	0.64
			MEDICARE WITHOLDING	6.81
		AUREON COMMUNICATIONS	PHONE, INTERNET, CIRCUIT	37.57
	Ŷ.	AT&T MOBILITY	WIRELESS	156.85
		CEDAR COUNTY CO-OP	255.49 GL FUEL	1,059.71
		CEDAR COUNTY ENGINEER	36.3 GL DSL	121.61
			782.8 GL DSL	2,622.39
		CINTAS	UNIFORMS	14.26
			UNIFORMS	14.26
		CINTAS CORPORATION	FIRST AID SUPPLIES	69.30
		JOHN DEERE FINANCIAL	REPAIR PARTS	2.78
			OPERATING SUPPLIES	64.66
		H & H AUTO	TIRE REPAIR	43.00
		IPERS	IPERS REGULAR EMPLOYEES	119.60
		KILBURG EQUIPMENT LLC	REPAIR PARTS #35	1,776.92
		KARL CHEVROLET	2023 POLICE VEHICLE	41,457.00
		LIQUIDSPRING LLC	REPAIR PARTS #66	335.99
		MACQUEEN EQUIPMENT	REPAIR PARTS #163	4,286.69
		O'ROURKE MOTORS INC	REPAIR PARTS #66	6.50
			REPAIR PARTS #66	239.03
			REPAIR PARTS #66	340.32
		MOTOR PARTS & EQUIPMENT CORP	PARTS & SUPPLIES	66.54
			PARTS & SUPPLIES	63.96
			PARTS & SUPPLIES	77.25
		PRINCIPAL	GTL_VTL INSURANCE	2.55
		SPAHN & ROSE LUMBER CO	TOOLS, BLDG MAINT & OPER S	10.99
		VERIZON	Cell, Data service	82.78
		UNUM LIFE INSURANCE COMPANY OF AMERICA	LONG TERM DISABILITY PAYRO	7.15
		CITY OF TIPTON FUNDS	PSF payment	20.23
		OTAV HATLIMIPO	Repay Admin Services	1,274.57
		CITY UTILITIES	CITY UTILITIES	308.81
			CITY UTILITIES	43.93
			CITY UTILITIES	44.63
		BLUE CROSS/BLUE SHIELD	BCBS HEALTH INS PY CITY	686.92

DEPARTMENT	FUND	VENDOR NAME	DESCRIPTION	AMOUNT
			TOTAL:	55,548.58
INT SRVC-OTHER BUSINES	ADMINISTRATIVE SER	I.R.S.	FICA WITHOLDING	108.31
			MEDICARE WITHOLDING	17.58
			MEDICARE WITHOLDING	0.21
			MEDICARE WITHOLDING	7.54
		AUREON COMMUNICATIONS	PHONE, INTERNET, CIRCUIT	620.73
		AT&T MOBILITY	WIRELESS	1,542.95
		CEDAR COUNTY RECORDER	HOUSING PROGRAM DOCUMENTS	118.00
		IPERS	IPERS REGULAR EMPLOYEES	173.10
		KONNIE DAUFELDT	WINTER SHIRT REIMBURSEMENT	97.91
		MELISSA ARMSTRONG	WINTER SHIRTS	105.99
		MIDAMERICA BASEMENT SYSTEMS	INSTALL RADON SYSTEM 601 L	1,705.00
		OFFICE MACHINE CONSULTANTS INC	SSL CERTIFICATE FOR VPN	125.00
		PRINCIPAL	GTL_VTL INSURANCE	5.00
		TIPTON CONSERVATIVE	JOB, MINUTES, POOL, NAMEPLATE	230.38
			JOB, MINUTES, POOL, NAMEPLATE	83.5
		VERIZON	Cell, Data service	41.4
		UNUM LIFE INSURANCE COMPANY OF AMERICA	LONG TERM DISABILITY PAYRO	10.2
		WINDSTREAM	MONTHLY SERVICES	950.0
		CITY OF TIPTON FUNDS	PSF payment	7.6
		CITY PETTY CASH	CITY PETTY CASH	51.30
		BLUE CROSS/BLUE SHIELD	BCBS HEALTH INS PY CITY	1,503.1
			TOTAL:	7,505.18
ION-DEPARTMENTAL	PAYROLL ACCOUNT	I.R.S.	FEDERAL WITHHOLDING	7,554.77
			FICA WITHOLDING	5,621.12
			MEDICARE WITHOLDING	1,314.63
		AFLAC	AFLAC AFTER TAX PY W/HOLDI	96.4
			AFLAC PY PRETAX WITHOLDING	442.6
			AFLAC AFTER TAX DEDUCTION	30.2
		AXA EQUI-VEST PROCESSING OFFICE	DEF. COMP PRETAX	250.0
		COLLECTION SERVICES CENTER	CHILD SUPPORT- SPANGLER-96	59.5
		IPERS	IPERS WITHHOLDING, FIRE	38.9
			IPERS ELECTED OFFICIALS	23.5
			IPERS REGULAR EMPLOYEES	3,668.6
			IPERS WITHHOLDING EMT	807.2
			IPERS WITHOLDING POLICE	1,206.0
		PRINCIPAL	GTL_VTL INSURANCE	354.0
			VISION POLICY	316.7
		TREASURER, STATE OF IOWA	STATE WITHOLDING	2,969.0
		BLUE CROSS/BLUE SHIELD	BCBS HEALTH INSURANCE PYM	2,380.0
		CTEV OF MIDEON	MISC. EMPLOYEE REIMBURSEME	225.00
		CITY OF TIPTON	MISC. EMPLOIDE REINDORGENE	220.0

DEPARTMENT

VENDOR NAME

FUND

DESCRIPTION

AMOUNT

	FUND TOTALS ====	
001	GENERAL GOVERNMENT	103,086.84
110	ROAD USE TAX FUND	4,402.73
112	TRUST AND AGENCY FUND	42,923.75
119	Emergency Fund	2,829.58
121	LOCAL OPTION TAX	25,000.00
125	TIF SPECIAL REVENUE FUND	16,185.25
160	ECONOMIC/INDUSTRIAL DEVEL	17,500.00
192	FIRE ENTERPRISE TRUST	7,178.08
319	INDUSTRIAL FEEDER PROJECT	1,260.00
600	WATER OPERATING	15,958.53
610	WASTEWATER/AKA SEWER REVE	54,311.60
630	ELECTRIC OPERATING	85,640.84
640	GAS OPERATING	19,623.90
660	AIRPORT OPERATING	670.83
670	GARBAGE COLLECTION	19,552.43
740	STORM WATER	1,417.25
810	CENTRAL GARAGE	55,548.58
835	ADMINISTRATIVE SERVICES	7,505.18
	PAYROLL ACCOUNT	27,448.86
	GRAND TOTAL:	508,044.23

TOTAL PAGES: 13

CITY CREDIT CARD STATI	EMENT	cr	999		1010			Card Ttl	-8,519.47
City Card									
Travel Training	Marriortt, Big Al's BBQ, Jersey Mikes, 30 Hop,								
	Residence Inn	dr	001	5	110	1	62980	750.91	
Training -	IAMU	dr	640	5	825	1	62300	300.00	
Fuel	BP, Caseys	dr	810	5	899	2	65075	52.49	
Uniforms/Equipment	Lands End	dr	835	5	899	2	64350	12.15	
						Tot	al Char	ges	1,115.55
Finance Director									
Training	Iowa League of Cities	dr	835	5	899	1	62300	220.00	
Telecommunications	GoTo Technologies	dr	835	5	899	2	63730	30.35	
Office Supplies	Target	dr	835	5	899	2	65060	13.90	
Technology	License Renewal - Microsoft	dr	001	5	110	2	64190	120.00	
		dr	001	5	150	2	64190	120.00	
		dr	001	5	160	2	64190	240.00	
		dr	001	5	210	2	64190	240.00	
		dr	640	5	825	2	64190	120.00	
		dr	835	5	899	2	64190	960.00	
Small Tools	Amazon	dr	640	5	825	2	65053	85.54	
						То	tal Char	ges	2,149.79
Library									
Materials	Walmart, Amazon	dr	001	5	410	2	65020	266.42	
Programming	Walmart, Amazon	dr	001	5	410	2	65021	87.05	
Postage/Shipping	USPS	dr	001	5	410	2	65080	17.72	
Miscellaneous	Walmart	dr	001	5	410	2	65980	51.85	
						То	tal Char	ges	423.04
Ambulance									
Training	Iowa EMS Assoc.	dr	001	5	160	1	62300	530.00	
Op Equip Maint & Repair	Lowe's	dr	001	5	160	2	63500	27.48	
Telecommunications	JAMF	dr	001	5	160	2	63730	12.00	
		dr	001	5	620	2	63730	32.00	
		dr	630	5	820	2	63730	12.00	
		dr	640	5	825	2	63730	4.00	
Miscellaneous	Walmart, Active Screening	dr	001	5	160	2	65980	142.59	
						То	tal Char	ges	760.07
Fire									
Training -	FD Training Network	dr	001	5	150	1	62300	1,200.00	
Operational Equip & Repair	Amazon	dr	001	5	150	2	63500	69.30	
						То	tal Char	ges	1,269.30
Police									
Uniforms/Equipment	Amazon	dr	001	5	110	2	64350	122.98	
Operating Supplies	Uprinting	dr	001	5	110	2	65070	122.05	
Fuel	Casey's, County Auto	dr	810	5	899	2	65075	77.84	
						То	tal Char	ges	322.87
Electric									
Travel Training -	Buffalo Wild Wings, Americ Inn	dr	630	5	820	1	62980	129.87	
Safety	Boot Barn	dr	630	5	821	2	65100	716.82	
						То	tal Char	ges	846.69

Statement Date 11/25/2023

Statement Total									8,519.47
						To	tal Char	ges	1,118.51
Advertising	Carvana	dr	001	5	465	2	64020	12.99	
Dues/Fees	Amazon	dr	001	5	465	1	62100	16.04	
Operating Supplies	HD Supply	dr	001	5	430	2	65070	1,089.48	
REC / Aquatic Center									
						Tot	al Char	ges	513.65
Fuel	County Auto	dr	810	5	899	2	65075	107.90	
Office Supplies	Walmart	dr	810	5	899	2	65060	58.85	
Operating Supplies	Safety Sign/Brimar Industries	dr	110	5	240	2	65070	346.90	
Public Works									

RESOLUTION NO. 121823A

RESOLUTION APPROVING THE FY 2025 FIVE-YEAR CAPITAL IMPROVEMENT PROGRAM AND AIRPORT IMPROVEMENT PROGRAM DATA SHEETS

WHEREAS, as a condition to receiving State and Federal aid for the Matthews Memorial Airport, the following provisions must be met:

- Approved 5-Year Capital Improvement Program
- Approved Airport Improvement Program data sheets with the Sponsor's Signature
- Certification that the local match exists if the grant is awarded
- Authorization to submit the proposed projects for Federal Grants; and

WHEREAS, the FY 2025 Five-Year Capital Improvement Program and Airport Improvement Program data sheet(s) is attached listing projects deemed to be in the best interest of the Matthews Memorial Airport.

NOW, THEREFORE, Be It Resolved that the City of Tipton authorizes the submittal of the attached Five-Year Capital Improvement Program for the Matthews Memorial Airport, the airport improvement program data sheets for applicable Federal Aviation Administration Grants, and certifies that the local match of 10% is available for each project awarded a grant.

PASSED AND APPROVED this 18th day of December 2023.

Bryan Carney, Mayor

ATTEST:

Amy Lenz, City Clerk

CERTIFICATION

I, Amy Lenz, City Clerk, do hereby certify the above is a true and correct copy of Resolution No. 121823A which was passed by the Tipton City Council this 18th day of December 2023.

Amy Lenz, City Clerk

December 12, 2023



Brian Wagner City Manager City of Tipton 407 Lynn Street Tipton, IA 52772

RE: Federal FY 25 CIP Application Package Mathews Memorial Airport

Dear Brian,

Enclosed for your review and comment is a copy of the Federal FY 25 CIP application package. After your review and approval please print out one (1) copy and sign/date each ACIP data sheet then email a scanned copy of the signed application materials to the following agencies, or mail one signed copy to the Iowa DOT Aviation Bureau at the below address by **December 20, 2023.** Pre-applications will be prioritized and presented for the Iowa Transportation Commission approval and will be submitted to the FAA by February 2024.

lowa DOT	Federal Aviation Administration
Shane Wright Program Manager Iowa Department of Transportation Modal Transportation Bureau-Aviation 800 Lincoln Way Ames, Iowa 50010 shane.wright@dot.iowa.gov	Federal Aviation Administration Airport Planning Engineers jeff.deitering@faa.gov Junior.e.lindsay@faa.gov

In addition, I would greatly appreciate a scanned copy sent to me at athompson@mcclurevision.com for our records. Please contact me at your earliest convenience at 319-471-1919 if you have any questions on the information provided.

Sincerely,

McClure

Adam J. Thompson

Enclosures

1360 NW 121 st Street, Clive, Iowa 50325 P 515.964.1229 | mcclurevision.com



Mathews Memorial Airport

Airport

8C4

FAA Identifier

FEDERAL AIRPORT IMPROVEMENT PROGRAM (AIP) PREAPPLICATION CHECKLIST

Please attach the following documents with your application.

Sponsor Identification Sheet for the Airport

Capital Improvement Program	CIP) Data Sheet (one for eac	h project listed in the	e first three years of the CIP) and	ł
detailed cost estimate for each	data sheet			

Five-Year CIP

Long-Range Needs Assessment

Verification of an updated airport layout plan (ALP) (when applying for new construction of buildings or airfield expansion)

Verification of completed environmental processing in accordance with National Environmental Policy Act of 1969

Verification of completed land acquisition or signed purchase agreement

Verification of pavement maintenance program (when applying for pavement preservation or reconstruction)

☐ If requesting federal assistance for snow removal equipment, please include an inventory of the existing equipment and calculations based on Chapters 4 and 5 of the Airport Winter Safety and Operations Advisory Circular (AC) 150/5200-30 and the Airport Snow and Ice Control Equipment AC 150/5220-20 showing the minimum equipment needed, along with the Airport Capital Improvement Plan (ACIP) Data Sheet, include a copy of a completed Federal Aviation Administration's snow removal equipment spreadsheet.

- If requesting federal assistance for general aviation apron expansion, include a copy of a completed FAA apron design spreadsheet.
- If requesting pavement reconstruction, submit an engineering report showing the need for the reconstruction as part of the CIP justification.
- For revenue-producing facilities (i.e., fueling facilities and hangars), please submit:
 - 1) A statement that airside development needs are met or include a financial plan to fund airside needs over the next three years.
 - 2) A statement that runway approach surfaces are clear of obstructions (the FAA Airport 5010 should show at least a 20:1 clear approach).
 - 3) Justification for the project.

System for Award Management (SAM) registration is up to date (www.sam.gov)

Please e-mail this form with supporting documents identified in the checklist to shane.wright@iowadot.us.

Attn.: Program Manager Aviation Bureau Iowa Department of Transportation 800 Lincoln Way Ames, IA 50010 E-mail: <u>shane.wright@iowadot.us</u> FAX: 515-233-7983 Phone: 515-239-1048



AIRPORT SPONSOR IDENTIFICATION SHEET *** PLEASE ONLY SUBMIT IT YOU HAVE CHANGES FROM PREVIOUS YEAR. ***

Airport NameMathews Memorial Airport

Airport ponsor(s) Name: City of Tipton

Contact Person:^{Brian} Wagner

Title: City Manager

Email Address: citymanager@tiptoniowa.org

Physical Mailing Address: 407 Lynn Street

P.O. Box (if applicable):

City:Tipton

State:^{IA}

ZIP Code:52772

Phone:⁵⁶³⁻⁸⁸⁶⁻⁶¹⁸⁷

U.S. Congressional District Number:^{Iowa 2nd Congressional District}

Tax Identification Number:

Dun and Bradstreet Number (DUNS):⁰⁵¹¹⁰⁰¹¹³

You must have a current System for Award Management (SAM) registration to receive a grant. Register at:

Please email (PDF) your completed preapplication, Capital Improvement Program (CIP), long-range needs assessment, signed CIP data sheets, and all supporting documents to your state agency and Federal Aviation Administration planner at jeff.deitering@faa.gov.



FIVE-YEAR AIRPORT CAPITAL IMPROVEMENT PROGRAM (CIP)

Attach additional sheets if necessary.

Prepared By: Brian Wagner	Sponsor Email: citymanager@tiptoniowa.org
Date Prepared: December 2023	Sponsor Signature:
Sponsor Phone: 563-886-6564	Printed Name:

FY	Detailed	Detailed Project/Scope Description	Fund Source	Amount	
			Federal		\$475,119
	-		BIL		
2024	Land Acquisition - Phase 2 (Parcel E)		State		
	- i i i		Local		\$52,791
			Total		\$527,910
			Federal		
			BIL		\$239,197
2025	Rehabilitate Runway 11/29, Apron		State		
			Local		\$26,578
			Total		\$265,775
			Federal		\$393,019
			BIL		
2026	Land Acquisition - Phase 3 (Parcel A1, A2)		State		
			Local		\$43,669
			Total		\$436,688
			Federal		\$607,649
			BIL		
2028	Land Acquisition - Phase 4 (Parcel B1, B2, B3)		State		
			Local		\$67,517
			Total		\$675,165

CONVADOT Fem 281112 (10-22) Airport Name: Mathews Memorial Airport (8C4), Tipton, Iowa

LONG-RANGE NEEDS ASSESSMENT YEARS SIX TO 20

Attach additional sheets if necessary.

Estimated FY	Project Description	Fund Source	Amount
		Federal	\$360,000
		BIL	
2030	Runway 12/30 & Turnaround (Design)	State	
		Local	\$40,000
		Total	\$400,000
		Federal	000,000\$
		BIL	
2031	Runway 12/30 & Turnaround (Grading & Drainage) - 3,400' x 75'	State	
		Local	\$100,000
		Total	\$1,000,000
		Federal	\$2,700,000
		BIL	
2032	Runway 12/30 & Turnaround (Paving, Marking, & Lighting) - 3,400' x 75'	State	
		Local	\$300,000
		Total	\$3,000,000

FEDERAL AVIATION ADMINISTRATION

CAPITAL IMPROVEMENT PROGRAM (CIP) AIRPORTS DIVISION - CENTRAL REGION

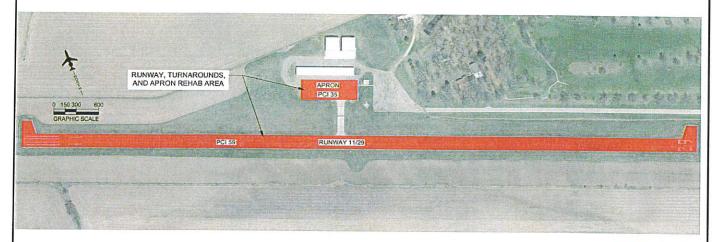
		SEE INSTRUCTIONS TO COMPLETE	THIS INFORMATION	
Airport Name, LO	CID, City, State:	Mathews Memorial Airport, 8C4, Tipton,	owa	
AIP Project Type:		Land Acquisition - Phase 2 (Parcel E)		
Local Priority:		1	Fed. Share (Al	P): \$475,11
FFY Requested:		2024	Fed. Share (Bl	L-AIG):
NEPA Determinati	lon:	November 2019	State Share:	
Provide Detailed E	Project Scope and Justifi	 cation Below. You must attach a sketch/dr	awing Local Share:	\$52,75
(on a separate she	eet) that clearly identifie	s the scope of the project.	Total Project	Cost: \$527,91
EXISTING AU PARCEL OWWER 1 Gry GY INTON 3 GRY GY INTON 1070L			CHEFT I BROWN MITTER CONTINUES	TITOLAS TIT
NO. OX A1 ROBERT A2 RODERT B4 RODERT B-4 DARED.T C PREUEPT C PREUEPT C DARMONT E LARRY. TOTAL PREVENT	APROPERTY ACQUISITION TABLE WNER AFFECTED TOTAL LIBEDSWN 14.3 XAX VICENSKI 13.7 XAX VICENSKI 13.7 XAX VICENSKI 13.7 XAX VICENSKI 13.7 XAX VICENSKI 13.1 XAX VICENSKI 13.3 24.6 VICENSKI 13.3 14.25 VICENSKI 14.3 14.25 VICENSKI 14.20 142.40	URE URE WRE WRE WRE	Out The second s	EGEND Image: Stating appoint methods:
NO. CI A1 ROBERT A2 ROBERT B4 DAVELT G PHLIPP D BOMAL E LARRY F LARRY	AFFECTED TOTAL DESCR Lationa 44.3 34.8 FELS Lationa 44.3 34.8 FELS Lationa 44.3 34.8 FELS Lationa 57.41 93.3 FELS Lotationa 37.41 93.3 FELS Lotationa 11.11 34.0 FELS Lotationa 43.7 79.66 FELS Lobationa 43.7 79.66 FELS Lobationa 43.7 79.66 FELS Lobationa 43.7 79.66 FELS Lobationa 43.7 79.66 FELS Awatting 22.03 43.4 FELS Lobationa 142.40 FELS FELS	PTICN VIRE WIRE WRE WRE WRE WRE WRE WRE WRE W	our	EXISTING AIRPORT PROPERTY PROPOSED FEE TILE PURCHASE ULTIMATE FEE TILE PURCHASE PROMAELE FEE TILE PURCHASE NTERM RUMPAY 1223
NO. CK A1 ROBERT A2 ROBERT B1.82.03 DOWER.T. B-4 DOWER.T. C PHLIP? D DOWER.T. E LAREY. TOTAL VIENTER	AFFECTED TOTAL DESCR Lationa 44.3 34.8 FELS Lationa 44.3 34.8 FELS Lationa 44.3 34.8 FELS Lationa 57.41 93.3 FELS Lotationa 37.41 93.3 FELS Lotationa 11.11 34.0 FELS Lotationa 43.7 79.66 FELS Lobationa 43.7 79.66 FELS Lobationa 43.7 79.66 FELS Lobationa 43.7 79.66 FELS Lobationa 43.7 79.66 FELS Awatting 22.03 43.4 FELS Lobationa 142.40 FELS FELS	PTION VALE	e:	EXISTING AIRPORT PROPERTY PROPOSED FEE TILE PURCHASE ULTIMATE FEE TILE PURCHASE PROMAELE FEE TILE PURCHASE NTERM RUMPAY 1223
NO. OX A1 ROBERT A2 ROBERT B4 ROBERT B-4 DAVED.T. C PRLEPT C PRLEPT C DAVED.T. E UARY.T. F UARY.T. TOTAL PREST.T.	AFFECTED TOTAL DESCR Lationa 44.3 34.8 FELS Lationa 44.3 34.8 FELS Lationa 44.3 34.8 FELS Lationa 57.41 93.3 FELS Lotationa 37.41 93.3 FELS Lotationa 11.11 34.0 FELS Lotationa 43.7 79.66 FELS Lobationa 43.7 79.66 FELS Lobationa 43.7 79.66 FELS Lobationa 43.7 79.66 FELS Lobationa 43.7 79.66 FELS Awatting 22.03 43.4 FELS Lobationa 142.40 FELS FELS	PTICN VIRE WIRE WRE WRE WRE WRE WRE WRE WRE W		EXISTING AIRPORT PROPERTY PROPOSED FEE TILE PURCHASE ULTIMATE FEE TILE PURCHASE PROMAELE FEE TILE PURCHASE NTERM RUMPAY 1223

FEDERAL AVIATION ADMINISTRATION

CAPITAL IMPROVEMENT PROGRAM (CIP) **AIRPORTS DIVISION - CENTRAL REGION**

	SEE INSTRUCTIONS TO COMPLETE THIS INF	ORMATION		
Airport Name, LOCID, City, State: Mathews Memorial Airport, 8C4, Tipton, Iowa				
AIP Project Type:	Rehabilitate Runway 11/29, Apron			
Local Priority:	2	Fed. Share (AIP):		
FFY Requested:	2025	Fed. Share (BIL-AIG):	\$239,197	
NEPA Determination:	November 2019	State Share:		
Provide Detailed Project Scope and Ju	stification Below. You must attach a sketch/drawing	Local Share:	\$26,578	
(on a separate sheet) that clearly iden	tifies the scope of the project.	Total Project Cost:	\$265,775	

Pavement rehabilitation is necessary to maintain the integrity of airfield pavement. This pavement rehabilitation project would include slab replacement and crack/joint sealing on Runway 11/29, t-hangar taxilane, and the apron. It would also include full pavement marking replacement. PCI numbers are based on the lowa DOT Aviation Bureau's pavement inspection completed on November 20, 2020.



SPONSOR SIGNATURE BLOCK					
Signature:		Date:			
Printed Name:	Brian Wagner	Title:	City Manager		
Phone Number:	563-886-6564	Email:	citymanager@tiptoniowa.org		

OPINION OF PROBABLE PROJECT COST

 PROJECT:
 REHABILITATE RUNWAY 11/29, APRON

 AIRPORT:
 MATHEWS MEMORIAL AIRPORT (8C4), TIPTON, IOWA

DATE: DECEMBER 2023

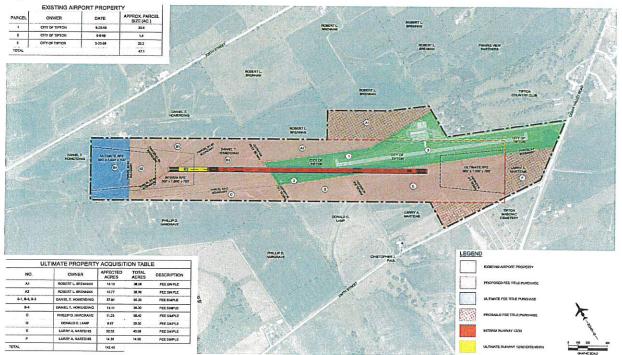
ITEM NO.	ITEM DESCRIPTION	QUANTITY	UNIT	COS	T/UNIT		COST
GP-50-1	CONSTRUCTION STAKING	1.0	LS	\$	8,000.00	\$	8,000.00
C-105-1	MOBILIZATION	1.0	LS	\$	22,000.00	\$	22,000.00
C-105-2	TRAFFIC CONTROL	1.0	LS	\$	8,000.00	\$	8,000.00
P-101-1	PCC CRACK FILLING, ROUTE AND SEAL	5,000.0	LF	\$	5.00	\$	25,000.00
P-101-2	PCC JOINT CLEANING AND SEALING	31,510.0	LF	\$	2.50	\$	78,775.00
P-501-1	FULL DEPTH PCC PATCHING	150.0	SY	\$	200.00	\$	30,000.00
P-620-1	PAVEMENT MARKING (WATERBORNE)	18,000.0	SF	\$	1.50	\$	27,000.00
	TOTAL ESTIMATE OF PROBABLE CONSTRUCTION COST				etter still states	(主張)	\$198,775.00
	GEOTECHNICAL INVESTIGATION TOPOGRAPHIC SURVEY / DRONE SURVEY DESIGN PHASE ENGINEERING BIDDING PHASE CONSTRUCTION ADMIN/OBSERVATION SPONSOR ADMINISTRATION QA MATERIAL TESTING (EST.) FAA INSTRUMENT APPROACH PROCEDURE DEVELOPMENT FAA FLIGHT INSPECTION					\$ \$ \$ \$ \$	N/A 6,000.00 25,000.00 25,000.00 1,000.00 5,000.00 N/A N/A
	TOTAL ESTIMATE OF PROBABLE PROJECT COST			0200			\$265,775.00
	TOTAL ESTIMATE OF FRODABLE PROJECT COST	The second s	NULLE COMPANY		And Anna Anna Anna Anna Anna Anna Anna A	101 F. 10	

FEDERAL AVIATION ADMINISTRATION

	SEE INSTRUCTIONS TO COMPLETE THIS INFO	ORMATION			
Airport Name, LOCID, City, State: Mathews Memorial Airport, 8C4, Tipton, Iowa					
AIP Project Type:	ject Type: Land Acquisition - Phase 3 (Parcel A1, A2)				
Local Priority:	3	Fed. Share (AIP):	\$393,019		
FFY Requested:	2026	Fed. Share (BIL-AIG):			
NEPA Determination:	November 2019	State Share:			
Provide Detailed Project Scope and Justification Below. You must attach a sketch/drawing (on a separate sheet) that clearly identifies the scope of the project.		Local Share:	\$43,669		
		Total Project Cost:	\$436,688		

Project Justification and Scope:

Acquire parcels A1, A2 for the construction of interim Runway 12/30 (75' x 3,400') and protection of the RSA, RPZ and 35' BRL. Parcel A2 is the priority.

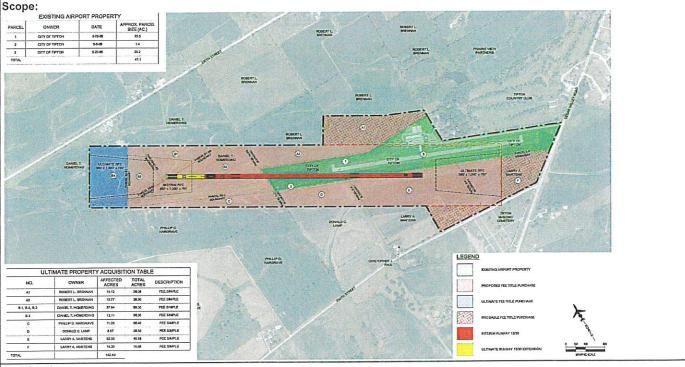


SPONSOR SIGNATURE BLOCK					
Signature:		Date:			
Printed Name:	Brian Wagner	Title:	City Manager		
Phone Number:	563-886-6564	Email:	citymanager@tiptoniowa.org		

FEDERAL AVIATION ADMINISTRATION

CAPITAL IMPROVEMENT PROGRAM (CIP) AIRPORTS DIVISION - CENTRAL REGION

	SEE INSTRUCTIONS TO COMPLETE THIS INFO	ORMATION		
Airport Name, LOCID, City, State: Mathews Memorial Airport, 8C4, Tipton, Iowa				
AIP Project Type:	Land Acquisition - Phase 4 (Parcel B1, B2, B3)			
Local Priority:	4	Fed. Share (AIP):	\$607,649	
FFY Requested:	2028	Fed. Share (BIL-AIG):		
NEPA Determination:		State Share:		
Provide Detailed Project Scope and Ju	stification Below. You must attach a sketch/drawing	Local Share:	\$67,517	
on a separate sheet) that clearly identifies the scope of the project.		Total Project Cost:	\$675,165	



Justification:

Acquire parcels for the construction of interim Runway 12/30 (75' x 3,400') and protection of the RSA, RPZ and 35' BRL.

Date of approved ALP with project shown Date of approved Environmental Determination with project shown			Feb 2010 Nov 2019		
SPONSOR SIGNATI	JRE BLOCK				
Signature:		Date:			
Printed Name:	Brian Wagner	Title:	City Manager		
Phone Number:	563-886-6564	Email:	citymanager@tiptoniowa.org		

RESOLUTION NO.

RESOLUTION APPROVING APPLICATION FOR URBAN REVITALIZATION TAX-EXEMPTION FILED BY ROSH PROPERTIES LLC

WHEREAS, the City Council for the City of Tipton has declared the entire City as an Urban Revitalization Area; and,

WHEREAS, this allows persons who make taxable improvements to multi-residential property of three or more units a ten-year, 100% tax-exemption on the new improvements as long as the work increases the assessed taxable value of the property by at least 15%; and

WHEREAS, this application is for a <u>four-unit</u> multi-residential development.

NOW, THEREFORE, Be It Resolved, the City Council of the City of Tipton does hereby approve the following application for an Urban Revitalization Tax-Exemption, subject to the approval of the Cedar County Assessor.

1. Rosh Properties LLC, 113 Lemon Street, Tipton, IA 52772

BE IT FURTHER RESOLVED, the City Council recognizes that the project in this application started in 2023 and will continue into 2024. Therefore, this approval includes the project's complete construction period for the first four units.

PASSED AND APPROVED this 18th day of December 2023.

Bryan Carney, Mayor

ATTEST:

Amy Lenz, City Clerk

CERTIFICATION

I, Amy Lenz, City Clerk, do hereby certify the above is a true and correct copy of Resolution which was passed by the Tipton City Council this 18th day of December 2023.

407 Lynn St. Tipton, Iowa 563.886.6187

Application for Tax Abatement / Tax-Exemption Urban Revitalization Plan City of Tipton

Properties with improvements made after January 1, 2019 are eligible

Feel free to use additional sheets of paper to elaborate on any information requested in the application.

Your contact information...

Name of Title Holder or Contract Buyer:

Mailing Address:

Telephone (and Fax:)

Email Address:

Rosh Properties UC	-
10 Hearst Drive, Tipton	
543 886 1223	
rothelectric 20 hotmail	

Please tell us about the property for which you are applying.

Address of Property for this Application:	113 Lemon street, Tipton
Property's Legal Description or attach a copy of the deed:	
Existing Property Use:	ResidentialMultifamily Residential
	Commercial Industrial Vacant
Proposed Use of Property:	multifamily housing
Which are you applying for:	Y Prior approval of your project.
	Approval of a project that's already completed.
What is the nature of your proposed taxable improvements?	Addition? General Improvements?

Please specify the types of Improvements:

Estimated or Actual Date of Project Completion:

Estimated or Actual Cost of Improvements:

The proposed multifamily housing MILL consist of 15 two story tann house condos.

WILLIOV

Phase 1: June 2012L

About the tax-exemption program...

It is available to property owners that do improvements that increase the taxable value of their properties by at least 10% for residential properties and by at least 15% for multi-residential, commercial, and industrial properties. The program applies to both new and existing buildings. The tax-exemptions apply only to the new improvements. Also, tax-exemptions can't be used incompatibly with TIF.

For which tax-exemption benefit are you applying?

Residential properties: The benefit is a 7-year, 100% tax-exemption on the new taxable improvements.

Multi-residential properties of 3 or more units: The benefit is a 10-year, 100% tax-exemption on the new taxable improvements.

Commercial properties: This 10-year graduated exemption schedule is used on the new taxable improvements:

For the first year, an exemption from taxation on 80% of the actual value added. For the second year, an exemption from taxation on 70% of the actual value added. For the third year, an exemption from taxation on 60% of the actual value added. For the fourth year, an exemption from taxation on 50% of the actual value added. For the fifth year, an exemption from taxation on 40% of the actual value added. For the sixth year, an exemption from taxation on 40% of the actual value added. For the sixth year, an exemption from taxation on 30% of the actual value added. For the seventh year, an exemption from taxation on 30% of the actual value added. For the eighth year, an exemption from taxation on 30% of the actual value added. For the eighth year, an exemption from taxation on 20% of the actual value added. For the ninth year, an exemption from taxation on 20% of the actual value added.

Industrial properties: There's a choice.

_____ A 3-year, 100% exemption, or...

_____ The same 10-year graduated schedule as used for commercial properties.

I/We certify that I/we understand and agree with the requirements of this program and that the information submitted herein is true and accurate to the best of my (our) knowledge. I/We also agree to provide additional information if needed for this application process.

IMPORTANT: This application must be filed with the City Council by **February 1** (which, in turn, must file it with the Cedar County Assessor by March 1) of the year in which the property claimed for exemption is assessed for taxation.

Signature of Applicant:	Pried port	-	Date: 12/12/2023
Signature of Co-Applicant:	Have ANG	4	Date: 12/12/2023
<u></u>	<u></u>	<u>#####################################</u>	╪╪╪╪╪╪╪╪╪ ╪
	City Co	1	
This application was:	Approved	Declined.	
If declined, what was the reason:			
Date of Council's decision:		3	
Attested by the City Clerk:			Date:
	Application '	Fimeline	
Projec	ts started January 1, 2019	- January 1, 2020 Timelir	1e
January 1, 2019 January 1, 2020	Fabruary 1, 2020	March 1, 2020	April 1, 2020 Fall 2021/Spring 2022

January 1, 2019	January 1, 2020	Fabruary 1, 2020	March 1, 2020	April 1, 2020	Fall 2021/Spring 2022
Eligibility for new	2020 Tax	Application deadline to City	Deadline to submit applications to County	Assessor to verify value of new	Taxes payable for 2020 Assessment (exemption
improvements starts	Assessment	Council	Assessor	improvements as of	for new improvements).

*Any application received after February 1, 2020 will not be eligible for the tax-exception benefit until the 2021 tax assessment that is payble in the Fall 2022/Spring 2023



Document 2022 2750 Pages 2 Date 8/15/2022 Time 10:21:29AM Rec Amt \$12.00 Aud Amt \$10.00 Rev Transfer Tax \$82.40 Rev Stamp# 21 DOV# 374 # AC 00 MELISSA BAHNSEN, RECORDER CEDAR COUNTY IOWA

Return Document To: Rosh Properties, LLC, 10 Hearst Dr., Tipton, IA 52772 Preparer Information: Kyle R. Maurer, 515 Lombard St., Clarence, IA 52216, Phone: (563) 452-3713

Address Tax Statement: Rosh Properties, LLC, 10 Hearst Dr., Tipton, IA 52772

WARRANTY DEED

For the consideration of one Dollar(s) and other valuable consideration, <u>Heather S. Ford, n/k/a</u> <u>Heather S. Worrell, and Jason Lyle Worrell, wife and husband</u>, does hereby Convey to <u>Rosh</u> <u>Properties, LLC, an Iowa Limited Liability Corporation</u>, the following described real estate in <u>Cedar</u> County, Iowa:

See attached legal

There is no known private burial site, well, solid waste disposal site, underground storage tank, hazardous waste, or private sewage disposal system on the property as described in Iowa Code section 558.69, and therefore the transaction is exempt from the requirement to submit a groundwater hazard statement.

Grantors do Hereby Covenant with grantees, and successors in interest, that grantors hold the real estate by title in fee simple; that they have good and lawful authority to sell and Convey the real estate; that the real estate is free and clear of all liens and encumbrances except as may be above stated; and grantors Covenant to Warrant and Defend the real estate against the lawful claims of all persons except as may be above stated. Each of the undersigned hereby relinquishes all rights of dower, homestead and distributive share in and to the real estate.

Words and phrases herein, including acknowledgment hereof, shall be construed as in the singular or plural number, and as masculine or feminine gender, according to the context.

Dated: Heather S. Ford, n/k/a Heather S. Worrell (Grantor) Jason Lyle Worrell (Grantor) STATE OF IA COUNTY OF CEDAR This record was acknowledged before me on 813177 by Heather S. Worrell, f/k/a Heather S. Ford and Jason Lyle Worrell. Signature of Notary Public REBECCA A. COX RIA/ Commission Number 741772 My Commission Expires July 21, 20 2 ION

DAAN 11/2 ---- Oll

The North 42 feet of Lots 3 and 4, Block 54, Starr's Addition to Tipton, Cedar County, Iowa, and part of the Southwest Quarter of the Northeast Quarter of Section 1, Township 80 North, Range 3, West of the 5th Principal Meridian, Tipton, Cedar County, Iowa, more particularly described as follows: Commencing at the center of Second Street in the West end thereof, Tipton, Cedar County, Iowa; thence West II rods; thence North 190 feet; thence East 11 rods; thence South 190 feet to place of beginning. Also commencing at a stake in the West end of Second Street in Tipton, aforesaid; thence West 11 rods; thence South 5 rods; thence East 11 rods; thence North 5 rods to place of beginning.

BOOK 1663 PAGE 95

Rosh Properties, LLC

Don Roth 103 Lemon Street – Before pictures



